



ACCESSORIES + APPAREL





2019 LINEUP





RANGER XP° 1000 EPS

RANGER CREW[®] XP 1000 EPS





RANGER XP° 900 EPS

RANGER CREW° XP 900 EPS







RANGER® 570 EPS

RANGER CREW® 570-4 EPS





RANGER° 500

RAN







2019 POLARIS® RANGER® ACCESSORIES

POLARI	IS ENGINEE	RED" ACC	ESSORIES

J JEAI O CILLY	
XP 1000 CAB SYSTEMS	
- ROOFS	14
- GLASS WINDSHIELDS & REAR PANELS	16
- POLY WINDSHIELDS & REAR PANELS	18
- DOORS	20
- CAB COMFORT	24

- OFF-ROAD GRADE AUDIO SYSTEMS

XP 900 CAB SYSTEMS

- ROOFS	36
- GLASS WINDSHIELDS & REAR PANELS	38
- POLY WINDSHIELDS & REAR PANELS	40
- DOORS	46
- CAB COMFORT	44

570 FULL-SIZE & CREW

AB COMPONENTS & PROTECTION			

52

81

BRUSHGUARDS & PROTECTION

COMMON ACCESSORIES

INCHES	54
ACIER® PLOW SYSTEMS	58
GID° & PRO ARMOR° LIGHTING	64
RO ARMOR" WHEELS & TIRES	66
OLARIS NORTHSTAR® COOLERS	74
ТИТ	78
CE FISHING	80

2-SEAT & CREW

RANGER® 150

OOFS	84
/INDSHIELDS & REAR PANELS	86
AB COMFORT	90
UMPERS & GUARDS	91
TORAGE	92

PARTS & GARAGE

OIL & LUBRICANTS	94
MAINTENANCE	96
GARAGE & TRAILERING	100

APPAREL & HELMETS

IDING GEAR	T05
ASUALWEAR	104



POLARIS® PARTNERS PARTNERS WITH THE BEST

We choose our partners carefully, selecting only the best in off-road. Every accessory is rigorously tested and validated at Polaris' standards, to ensure seamless integration and performance.



WHEELS & TIRES P. 66 **LED LIGHTS** P. 64





LED LIGHTS P. 64



OUTDOORS

ACCESSORIES P. 76





ICE FISHING P. 80



MBQUART





ENGINEERED FOR MORE

Leaders never stop pushing for more. An unrelenting pursuit of innovation, performance and unyielding dependability defines *RANGER*° as the Hardest Working. Smoothest Riding.° utility vehicle. Developed and tested along with the 2019 *RANGER* XP° 1000, Polaris Engineered Accessories" are designed for seamless integration and simple installation, so riders can leverage the full capabilities of the machine and maximize effeciencies to get more done, year-round.

PRO HEAVY DUTY SERIES

VVINCI-IIES

INTEGRATED WINCH MOUNT & PRE-WIRED

Designated mounting points and pre-wired contactors ensure a perfect fit and the strongest place to attach the Polaris Engineered winch - the most dependable winch for your RANGER. With wiring built right into the vehicle, we made this the easiest RANGER winch ever made to install.



INTEGRATED PLOW MOUNT

The attachment points for the best-in-class Glacier® Plow System are integrated right at the factory and feature an innovative drive-up and go installation process.



THE TIGHTEST SEALING CAB

With the profile channels engineered into the roll cage, body plastics molded to seal and cab accessories designed to keep the elements out, the *RANGER* Pro Shield™ Cab System offers 3x better dust seal.

LOCK & RIDE

CARGO BOX VERSATILITY

Lock & Ride® mounting locations allow for limitless customization to let you work the way you want.



PLUG & PLAY ELECTRICAL

A revolution in electrical accessory integration, the Polaris Pulse[™] Electrical System allows for a simple plug 8 play approach for adding power to Polaris Engineered Accessories[™].

ALL-SEASON PROTECTION





Look for the *RANGER* PRO SHIELD™ Logo for the 4 components to customize your RANGER® with the industry's tightest sealing cab.

A FRAME DESIGNED FOR A CAB

All RANGER® cab components fit perfectly to the contours of the RANGER XP® 1000 profile tube cab frame, floor and body panels, allowing for a 360° gasket seal, seamless fit and installation providing unprecedented protection from the elements.



THE RANGER PRO SHIELD™

MIL-STD 810G 510.5 DUST TEST

CAB SYSTEM DOMINATES THE ELEMENTS

We set out to develop the best-performing, tightestsealing cab on any utility Side x Side. Talk is cheap without proven results. Dust, water, noise - tested to military standards - all proved no trouble for for RANGER Pro Shield™.

The results speak for themselves.

// RANGER PRO SHIELD™

MIL-STD 810G 506.5 RAIN TEST

// RANGER PRO SHIELD™

WIND TUNNEL TEST

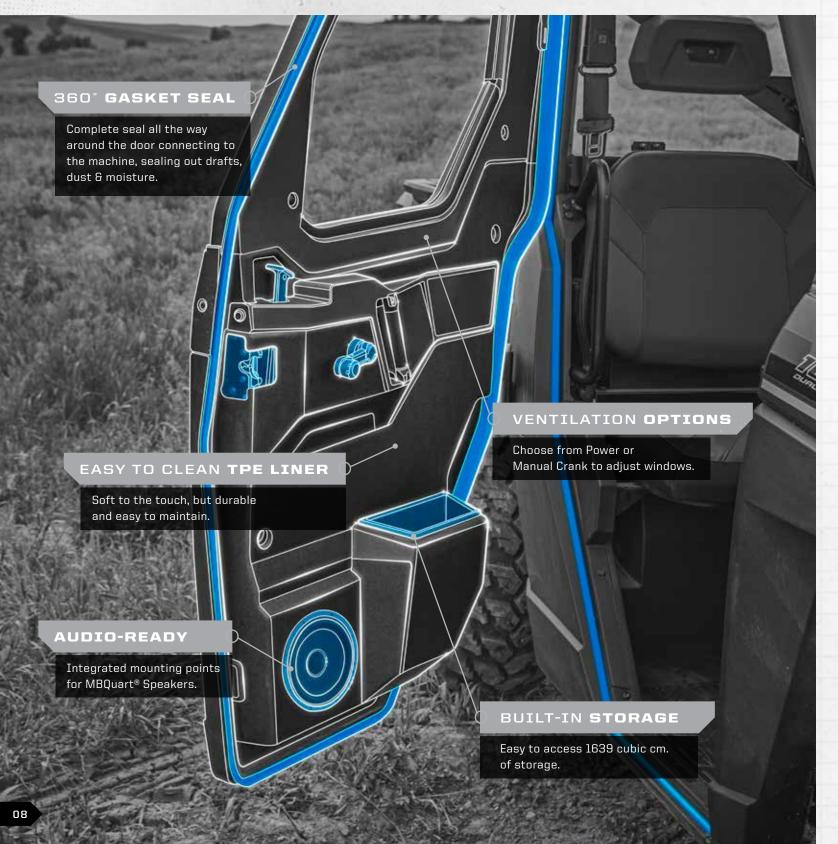
BETTER NOISE

// RANGER PRO SHIELD™

RANGER PRO SHIELD™ DOORS.

THE INS 8 OUTS

OF THE BEST DOORS IN THE BUSINESS





Leaders never stop pushing for more. An unrelenting pursuit of innovation, performance and unyielding dependability defines

AVAILABLE EXCLUSIVELY FOR

RANGER XP® 1000 SEE ALL DOOR OPTIONS ON P. 20

RANGER® as the Hardest Working. Smoothest Riding.® utility vehicle. These doors are a testament to that – riders can leverage the full capabilities of the machine and maximize efficiencies to get more done, year-round.



using a state-of the art process to

shield from the elements and more.



POLARIS® PRO HD WINCHES + GLACIER® PLOW SYSTEMS

Right from the factory, your vehicle is built to make essential accessories like winches and plows easy to use day-in and day-out. Mounting brackets are designed into the oversized factory bumper and wiring is routed securely and properly. When it comes to *RANGER*°, Polaris Engineered Accessories™ make work easier so you can get more done.




POLARIS® PRO HD FEATURES



Tested **1,200+** pulls at max load, it works when you need it to



Built to withstand -29° C temperatures



Sealed motor & heavy duty gears OPERATE FULLY SUBMERGED UNDERWATER



RAPID ROPE RECOVERY 5X faster rope retrieval



MILITARY tested & approved







To install the plow, simply lift the mount lock handle and pull forward.



No loss of factory ground clearance when not plowing.



Don't have to crawl under the machine to release the plow blade from the vehicle.



No trimming of vehicle plastic or fascia required to mount plow or winch.







RANGER XP 1000 MAKE IT YOURS. WORK HARD AND GET IT DONE with Polaris Engineered Accessories™ for your RANGER°. Start with the ultimate in all-season performance and comfort with the best cab components in the industry. Then add in lighting, wheels, tires, a winch, Glacier® plows



and more. Find everything you need to outfit your trusted partner for the task at hand.



RANGER XP 1000 BUILD THE RIGHT TOOL FOR THE JOB.

CAB COMFORT WITH THE RANGER PRO SHIELD™ CAB SYSTEM

□ Koot	Pg 14
☐ Windshield	Pg 16
☐ Rear Panel	Pg 17
□ Doors	Pg 20
□ Cab Comfort	Pg 24
☐ Off-Road Grade Audio	Pg 28

MAKE WORK EASIER WITH THE RIGHT TOOLS FOR THE JOB

□ Polaris [®] Winches	Pg 54
☐ Rigid® & Pro Armor® Lighting	Pg 64
☐ Kolpin® & Polaris® Hunting Acces	.Pg 76
☐ Cargo Bed Storage Options	Pg 48
☐ GLACIER® Plow Systems	Pg 58
☐ Pro Armor® Wheels & Tires	Pg 66

THE RIGHT STUFF TO MAINTAIN YOUR RANGER®

🗌 Oil & Lubricants	Pg 94
☐ Maintenance Parts	Pa 96

EVERYTHING YOU NEED TO GEAR UP FOR THE RIDE

☐ Apparel & Helmets Pg 106

OVERHEAD

PROTECTION

TO SHIELD AGAINST DRIVING RAIN OR THE BLISTERING SUN. a roof is the first must-have of the Polaris Engineered™ cab components. Choose from poly, steel or canvas, and get on your way with protective peace of mind.



POLY

Lightweight, durable and impact-resistant. A poly roof can take the abuse of a tough trail and still protect.

en in the day of the said

ROOF LINERS

Get a touch of premium comfort, reduce cab noise and hide wiring. Roof liners are included with all premium poly roofs, add a roof liner to your sport roof for added fit and finish.

PREMIUM ROOF - POLY

- » POLARIS° PURSUIT° CAMO 2882913
- » BLACK 2882912
- XP 1000 '17-19
- * INCLUDES ROOF LINER



SPORT ROOF - POLY TOPSELLER

» BLACK • 2882911



PREMIUM ROOF LINER

- XP 1000 '17-19
- * WORKS WITH 2882911, 2882912, 2882913





PLUG & PLAY ADD POWER TO PREMIUM & SPORT ROOFS - P. 26 ONLY ON XP 1000 & CREW XP 1000



» 2879881

XP 1000 '17-19

* ROOF LINER INCLUDED

CANVAS

STEEL

and protection.

For the ultimate in strength

Lightweight and easy to clean. Canvas roofs install simply and store easily.

» 2879039 XP 1000 '17-19



» POLARIS® PURSUIT® CAMO PREMIUM · 2883277 / N=W

CREW XP 1000 '17-19



SPORT ROOF CREW - POLY TOPSELLER

» BLACK • 2883274 / N=W





HD ROOF

PREMIUM ROOF CREW - POLY

* ROOF LINER INCLUDED WITH CAMO





PREMIUM ROOF CREW LINER

» 2883457 / N=W CREW XP 1000 '17-19





POLARIS ENGINEERED™

ADVANTAGES

SEALED COVERAGE

and the best seal.

Just as roof shingles overlap for seamless coverage, roofs extend over other cab components to add even more protection against the

elements, delivering the best fit -

KEEP MOISTURE MOVING

Keep precipitation moving with integrated roof water channels

that direct water away from the

cab even when you're stationary.

PREMIUM FINISH & OUIETER RIDE

Roof liners provide a clean look by hiding wiring, and absorb noise for a quieter ride.



REVOLUTIONARY INSTALLATION

Roofs install directly into mounting points in the cab frame.



ULTIMATE CLARITY WITH GLASS

FOR THE ULTIMATE IN SCRATCH RESISTANCE AND CLARITY,

nothing beats glass. It has the most optical clarity of any windshield material, so you can keep riding regardless of the weather. Reduce the dust swirl from the windshield and roof by adding a rear panel to keep the cab clean and comfortable.



WINDSHIELDS



TIP-OUT WINDSHIELD - GLASS TOPSELLER

- Offers 3 positions-open, closed
- Tip-out design allows for partial
- · Gas shocks assist in easy opening
- · 360° gasket for reliable protection and comfort
- · Automotive-style curved glass
- · Scratch-resistant safety glass
- Improved interior sound dampening and optimized
- · Bolt-on design installs directly on
- Designated mounting locations

» 2882874

XP 1000 '18-19, CREW XP 1000 '19





ADD ALL-WEATHER VISIBILITY WINDSHIELD WIPER & WASHER SYSTEM

LOCK & RIDE FULL WINDSHIELD - GLASS TOPSELLER

- · Provides the highest level of scratch resistance
- » 2882191

XP 1000 '17-19, CREW XP 1000 '17-19




REAR PANELS



REDUCE IN-CAB DUST SWIRL BY ADDING A REAR PANEL

With a windshield and roof installed, turbulent air develops behind the cab. Add a rear panel to reduce dust intrusion from this swirl.




REAR PANEL - SLIDING GLASS

- Sliding window provides ventilation, cab comfort and
- » 2879015

XP 1000 '17-19, CREW XP 1000 '17-19





REAR PANEL - GLASS TOP SELLER

» 2879013

XP 1000 '17-19, CREW XP 1000 '17-19



POLARIS ENGINEERED™ ADVANTAGES



AIRTIGHT GASKET SEAL

RANGER® windshields feature a 360° gasket seal, preventing moisture and dust from entering



MULTI-FUNCTION FEATURES

Venting options are useful for controlling airflow into the cab. This allows you to regulate the temperature inside. A low-profile exterior framework on the windshields gives an unobstructed field of vision.



REVOLUTIONARY INSTALLATION

Every Lock & Ride® windshield utilizes a unique clamp that secures your windshield with the perfect amount of hold for rough trail conditions, yet still allows for easy, tool-less removal.

DURABLE

RANGER XP°1000

POLY PROTECTION

LIGHT AND FLEXIBLE, poly is impact-resistant, providing long-term value and protection. Whether you choose hard coat or general poly, you can hit the trail or job site with confidence, protection, and durability.



WINDSHIELDS



FULL WINDSHIELD VENTED - HARD COAT POLY TOPSELLER

- · Frameless design for maximum visibility
- Added vents for airflow on a hot day or defrosting on a cold day
- » 2883266

XP 1000 '17-19, CREW XP 1000 '17-19



- FULL WINDSHIELD - HARD COAT POLY
- · Frameless design for maximum visibility

XP 1000 '17-19 CREW XP 1000 '17-19



WINDSHIELD WIPER & WASHER SYSTEM

HARD COAT POLY WINDSHIELD **WIPER & WASHER SYSTEM** MOUNTING BRACKET

- Required to use wiper on 2883266 or 2883300
- » 2207624

REAR PANELS

REDUCE IN-CAB DUST SWIRL BY ADDING A REAR PANEL

With a windshield and roof install turbulent air develops behind the cab. Add a rear panel to reduce

dust intrusion from this swirl.


REAR PANEL - POLY POLARIS' PURSUIT' CAMO #\\=\\\=\\\

- Strong, thick polycarbonate provides outstanding impact and scratch resistance
- Installs in contours of cab frame with 360° gasketing for outstanding protection, comfort, fit and finis
- » 2883774

XP 1000 '17-19, CREW XP 1000 '17-19









- · Strong, thick polycarbonate provides outstanding
- Installs in contours of cab frame with 360° gasketing for outstanding protection, comfort, fit and finis



HARD COAT POLY

- Two venting options: fully sealed, flip-down or remove upper half for some protection with
- » 2883261

XP 1000 '18-19, CREW XP 1000 '19



FULL WINDSHIELD - POLY

- · Frameless design for maximum visibility
- » 2883278

XP 1000 '17-19, CREW XP 1000 '17-19

HALF WINDSHIELD - POLY

- ullet Deflects air flow from straight on, but still provides air flow in the cah


XP 1000 '17-19, CREW XP 1000 '17-19



OCK & RIDE REAR PANEL CANVAS/POLY

- Heavy-duty cinch-tight buckles for a snug, secure fit
- Panel installs easily into integrated mounting locations
- » 2879040

AIRTIGHT GASKET SEAL RANGER® windshields feature a 360° gasket seal, preventing moisture and dust from entering



VENTING OPTIONS

Venting options are useful for controlling airflow into the cab. This allows you to regulate the temperature inside.



REVOLUTIONARY INSTALLATION

Every Lock & Ride® windshield utilizes a unique clamp that secures your windshield with the perfect amount of hold for rough trail conditions, yet still allows for easy, tool-less removal.

RANGER® CLEARVIEW DOORS

DURABLE POLY CONSTRUCTION



POWER WINDOW DOORS

PRO SHIELD CAB SYSTEM

DOOR STYLES



MANUAL CRANK WINDOW DOORS

COLORED ACCENT PANELS

AVAILABLE



HALF DOORS





POLY DOORS

RANGER® HUNTER DOORS

DURABLE POLY CONSTRUCTION,

POLARIS' PURSUIT' CAMO



CANVAS DOORS

ZIP WINDOW DOORS

AVAILABLE IN

POLARIS' PURSUIT' CAMO

KEY	FEATURES	

SPECIAL FEATURES

RANGER PRO SHIELD™ CAB SYSTEM	PRO SHIELD	RANGER PRO SHIELD PART SYSTEM		RANCER PRO SHELD Dio Station	PRO SHIELD	
WINDOW TYPE	GLASS	GLASS		GLASS	GLASS	CLEAR POLY
WINDOW VENTILATION	POWER	MANUAL CRANK	OPEN TOP	HINGED	HINGED	ZIPPED
VISIBILITY	UPPER	UPPER	UPPER	UPPER	UPPER + LOWER	UPPER + PARTIAL LOWER
STORAGE COMPARTMENT	STANDARD	STANDARD	STANDARD		AS STATES	N.S.A.
AUDIO-READY / SPEAKER MOUNT	STANDARD, PRE-WIRED	STANDARD				
PREMIUM TPE LINER	STANDARD	STANDARD	STANDARD			
					HU ICU III III III III III	

COLORED ACCENT PANELS

AVAILABLE

Premium Doors shown with optional accent panels, see page 22 for more details.

BUILT-IN FLOOR LIGHT.

COLORED ACCENT PANELS

AVAILABLE

۵.

20

PREMIUM POLY DOOR **FEATURES**

• TPE Inside liner is soft to the touch & easy to clean

RANGER XP'1000

- Interior & Exterior easy to use handles
- Built-in storage
- 2.5 cm Tube frames & injection modeled rigid plastic
- Pre-designated mounts for speakers (front doors only)
- Integrated panels, allowing for color matching customization

See more detail on p. 20



PREMIUM POLY DOORS POLY DOORS CANVAS DOORS

POWER WINDOW

• The ultimate door offering power windows, switches mounted on the door and built-in floor light.

MANUAL CRANK WINDOW | HALF

• A premium, door offering manual crank windows for airflow adjustment in the cab.

the off-road with an open-air

EXTERIOR DOOR ACCENT PANELS

- Replace stock gloss black accent panels with color-matched accent panels

 Painted plastic and clear-coated for UV protection
- Install easily with a single screw
- · Comes as a pair

RANGER® HUNTER

- Tough clear poly shell extends from the bottom of the door until it meets the upper-hinged glass window
- Premium Polaris* Pursuit* Camo pattern offers extensive camo coverage

RANGER® CLEARVIEW

- Deliver nearly uninterrupted visibility and maximum ambient lighting inside the cab
- Tough clear poly shell extends from the bottom of the door until it meets the upper-hinged glass window

ZIP WINDOW

· Lightweight, durable protection with adjustable zipper ventilation and see-through bottom panel.

Premium Doors come with Gloss Black Exterior Door Accent Panels, images below are shown with the optional Exterior Door Accent Panels



PÜLSE' Power Window Doors -Poly - Black 2882562 |



Manual Crank Window Doors -Poly - Black 2882561 |



Half Doors -2882559 |







NEW 2883829-566 I



NEW 20th Anniversary Edition / Maroon Metallic 2882870-754 |

NEW 2883829-754 |

Sage Green 2882870-560

NEW 2883829-560

Titanium Matte Metallic 2882870-632 |

Sunset Red Metallic 2882870-520 I

ANEW 2883829-520 I

RANGER® Hunter Doors -Suede Metallic 2882870-577 2883633 I



RANGER" Hunter Doors -

Polaris" Pursuit" Camo

2883229 |

Rear - Polaris" Pursuit" Camo



RANGER® ClearView Doors 2882901 |



Zip Window Doors -Canvas - Black 2882902 |

Zip Window Doors -Canvas - Polaris" Pursuit" Camo 2882903 |



RANGER" ClearView Doors -Rear // Naw 2883632 |



Zip Window Doors -Rear - Canvas - Black 2883634 |

REAR DOORS the Manual Crank Window Door is recommended.

The Power Window Door is not

an available option for the rear,

Manual Crank Window Doors -Rear - Poly // 1// 2883437 |





For required Polaris PULSE" installation items, see p. 26



XP 1000 CAB COMFORT

8-VENT HEATER & PULSE DEFROST SYSTEM

- \bullet Easily control the climate inside your cab in any season
- · Helps defrost windshields & keeps you warm or cool
- · Heat & fan dash-mounted controls
- Manual vents

> 2882753

XP 1000 '18-19, CREW XP 1000 '19

HEATED SEAT SYSTEM

- Increase your comfort in the colder months with heated seats
- · Installs into stock seats
- » 2882905

XP 1000 '18-19, CREW XP 1000 '19 CREW: FITS FRONT SEATS ONLY



FLOOR MATS

XP 1000 '18-19, CREW XP 1000 '19 CREW: FITS FRONT SEATS ONLY



- · Covers the back & bottom of seat
- **■** » REALTREE XTRA® CAMO 2883244-587
- » CARHARTT® BROWN 2883244-218

CREW: FITS FRONT SEATS ONLY

■ » CARHARTT® GRAVEL • 2883244-458 XP 1000 '18-19, CREW XP 1000 '19





CAB SEAL SYSTEM - 3 SEAT (INCLUDED WITH PREMIUM & POLY DOORS)

· Included in all Premium & Poly Doors

» 2883253

NOISE REDUCTION SYSTEM

XP 1000 '18-19, CREW XP 1000 '19



With Polaris PULSE™ it's easy to add all your electrical accessories. See p. 26 to learn more.

XP 1000 CAB CONVENIENCE

WINDSHIELD WIPER & WASHER SYSTEM



× 2882754

XP 1000 '18-19, CREW XP 1000 '19

HARD COAT POLY WINDSHIELD WIPER & WASHER SYSTEM MOUNTING BRACKET

REQUIRED TO USE WIPER ON 2883266 OR 2883300

MULTI-FUNCTION CAB LIGHT

and blue lighting options



- · LED dome light provide, white, red, gra
- Battery-operated and recharge when the vehicle is on
- · Can be removed to use as a flashlight in and around your vehicle





Blue light is ideal for night riding

XP 1000 '18-19, CREW XP 1000 '19



REVERSE WARNING ALERT

» 2883246 XP 1000 '18-19, CREW XP 1000 '19

XP 1000 '18-19, CREW XP 1000 '19

LARGE REAR VIEW MIRROR TOP SELLER

» 2879969

XP 1000 '17-19, CREW XP 1000 '17-19

WIDE ANGLE REAR VIEW MIRROR

- Large 6.4 cm x 35.6 cm adjustable convex mirrored surface gives you a full-spectrum view

XP 1000 '17-19, CREW XP 1000 '17-19



POLARIS® REMOTE GARAGE DOOR OPENER BY HOMELINK®

- HomeLink" technology allows you to control up to two garage doors
- » 2882082

CREW XP 1000 '17

Requires Battery Connection Cable 2879685

WORK BEACON LED LIGHT

- 15.2 m of illumination 360° around your vehicle
- · Ideal for plowing, hunting and nighttime utility work
- · Break-away construction protects the light in areas with tight clearance
- · Easily hinge the light up during use and hinge it

» 2883265

HORN

> 2882764

XP 1000 '18-19, CREW XP 1000 '19 Items Required for Installation:
Polaris PULSE Wiring Harness - 1 LED Light Bar (2883230)



Electrical System Polaris PULSE™ is a revolutionary way to provide additional power locations on your vehicle, and makes adding electrical

accessories a snap. Electrical accessories, such as dome lights or audio are easier to install on the roof, with designated routing areas and easy plug and play connections. Look for Mountify Polaris PULSE™

RANGER XP°1000 ACCESSORIES 2018-19 RANGER XP° 1000 & 2019 RANGER CREW XP° 1000 ADD **XP 1000** ELECTRICAL SYSTEM ACCESSORIES IN 4 EASY STEPS

OILI I		
CHOOSE A POLARIS PULSE™ READY ROOF	3-SEAT	CREW
Premium Roof - Poly - Polaris" Pursuit" Camo	2882913	2883277
Premium Roof - Poly - Black	2882912	
Sport Roof - Poly - Black	2882911	2883274

STEP 2

ADD THE POLARIS PULSE" ROOF 6	3-SEAT	CREW
ADD THE POLARIS POESE ROOF O	JULAI	CILLIV
Polaris PULSE" Roof 6	2882904	2882904

POLARIS PULSE™ UNDERHOOD BUS BAR

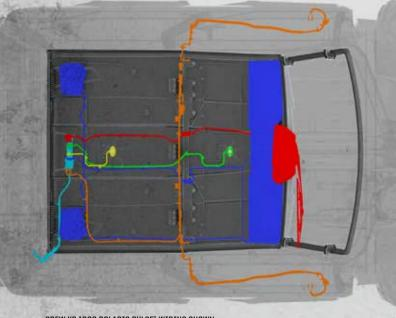


THE FOLLOWING ACCESSORIES EASILY PLUG INTO THE FACTORY INSTALLED **POLARIS PULSE™ UNDER THE HOOD:**

8-Vent Heater & Defrost System, Heated Seats P. 24 Bluetooth", Apple" Control, AM/FM Dash Stereo & P. 29 5 x 13 cm Speakers by MB Quart" P. 25 Horn

P. 57 Plow Controller Light Bars P. 64

POLARIS PULSE™ READY ROOF WIRING EXAMPLE



CREW XP 1000 POLARIS PULSE™ WIRING SHOWN

STEP 3 ADD ACCESSORIES

POWER WINDOW DOORS	3-SEAT	CREW
Power Window Doors - Poly - Black	2882562	2882562
Polaris PULSE™ Wiring Harness - Crew Extension		2883231

WINDSHIELD WIPER & WASHER SYSTEM	3-SEAT	CREW
Windshield Wiper & Washer System	2882754	2882754
Polaris PULSE" Wiring Harness - Crew Extension		2883231

AUDIO: VISOR AUDIO + REAR SPEAKERS	3-SEAT	CREW
Bluetooth", Apple" Control, AM/FM Visor Stereo & 10 x 16.5 cm Speakers by MB Quart"	2882888	2882888
5 x 16.5 cm 2-Way Rear Roof Speakers by MB Quart*	2882876	2882876
Polaris PULSE™ Wiring Harness - Crew Extension		2883231

AUDIO: DASH RADIO & VISOR SPEAKERS*	3-SEAT	CREW
Bluetooth", Apple" Control, AM/FM Dash Stereo & 5 x 13 cm Speakers by MB Quart"	2882750	2882750
10 x 16.5 cm 2-Way Visor Speakers by MB Quart*	2882891	2882891
Polaris PULSE" Wiring Harness - Crew Extension		2883231

MULTI-FUNCTION DOME LIGHT	3-SEAT	CREW
Multi-Function Cab Light (Front) †	2882871	2882871
Polaris PULSE" Wiring Harness - Crew Extension		2883231

[†]To add a Multi-Function Dome light for rear passengers, simply add an additional 2882871

* The FM Frequency range is from 88 to 108 and only on the odds (i.e. 88.1, 88.3, etc.).

STEP 4

CONCEAL WIRING FOR A FINISHED, COMFORTABLE LOOK	3-SEAT	CREW
Premium Roof Liner	2882914	2883457

EASILY ADD LIGHTING WITH POLARIS PULSE™

ready accessories.



With Polaris Pulse™ it's easy to add Rigid® and Pro Armor® lighting to your RANGER®, all LED Light bars listed on pages 64-65 are Polaris Pulse™ ready, making installation that much easier.

POLARIS PULSE" LIGHT BAR WIRING LOCATIONS

- FRONT BUMPER

- ROOF FRONT MOUNTED
 ROOF REAR MOUNTED
 *CREW ROOF (REAR MOUNTED REQUIRES EXTI

1 LIGHT WITH 1 SWITCH

· Polaris PULSE" Wiring Harness - 1 LED Light Bar • 2883230 •

2 LIGHTS WITH 1 SWITCH

- · Polaris PULSE" Wiring Harness 1 LED Light Bar · 2883230 ·
- · Y-Harness · 2879860 ·

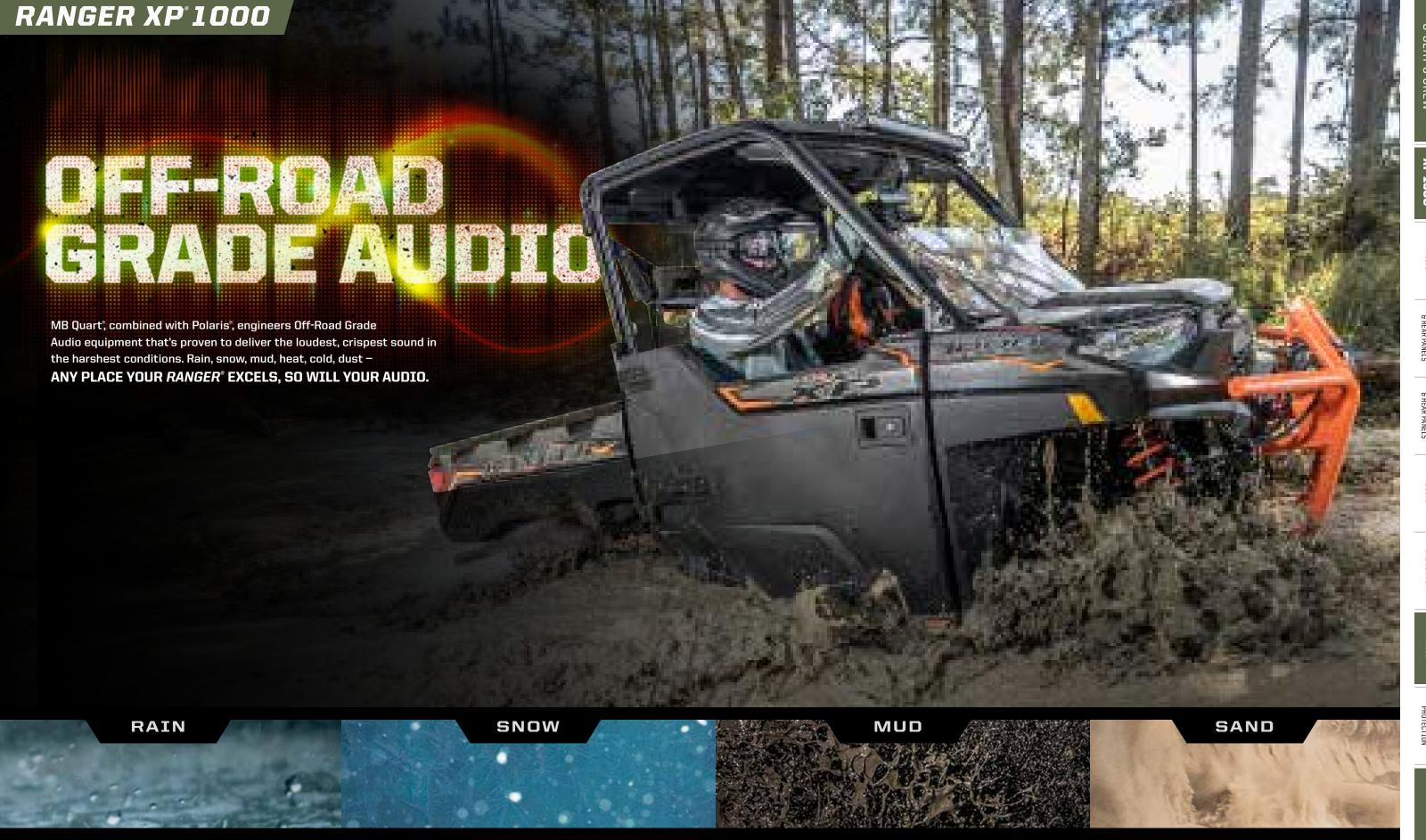
2 LIGHTS WITH 2 SWITCHES

- · Polaris PULSE™ Wiring Harness 1 LED Light Bar 2883230 •
- Polaris PULSE* Wiring Harness 1 LED Light Bar 2883230 •

EXTENSIONS FOR CREW

· Polaris PULSE" Wiring Harness - 1 LED Light Bar - Crew Extension · 2883231 ·





OFF-ROAD GRADE AUDIO

MBQUART

RANGER XP'1000

BUILD YOUR SYSTEM









These solutions get you well on your way to hitting the trails with your favorite tunes. Each features head units, allowing you to control audio delivery. Both the Dash Stereo and Visor Stereo are all-in-one solutions that can serve as the base and expanded system with more speakers.



BLUETOOTH®, APPLE® CONTROL, AM/FM DASH STEREO 8 5 X 13 CM SPEAKERS BY MB QUART®

- · All-in-one solution for giving your vehicle a performance-ready sound
- AM/FM tuner with external antenna
- · Powerful 45-watt x 4 channel amplifier
- Two off-road grade 13 cm speakers

XP 1000 '18-19, CREW XP 1000 '19

- USB input and Bluetooth* compatible for wireless streaming
- System mounts into pre-designated mounting locations in the vehicle dash
- Easily add on other components to customize system

CREW XP 1000 '17-18

♠ Requires Battery Connection Cable



BLUETOOTH[®], APPLE[®] CONTROL, **AM/FM VISOR STEREO &** 10 X 16.5 CM SPEAKERS BY MB QUART®

- One-step audio solution for your off-road vehicle audio system
- · AM/FM/USB/Bluetooth* stereo with external antenna for
- · Integrated 300-watt amplifier
- Four 16.5 cm off-road grade coaxial speakers with 2cm titanium dome
- · Remote mount USB/3.5mm input plug for a dash panel
- · Includes all of the necessary mounting hardware and new plug

» 2882888

XP 1000 '18-19. CREW XP 1000 '19

ADD-ON SPEAKERS

Your RANGER® is ready for work, but is it ready to entertain? From a simple two-speaker setup to a complete system – BUILD IT YOUR WAY.



5 X 16.5 CM 2-WAY **REAR ROOF SPEAKERS** BY MB QUART®

- · Enhance any audio
- Two 16.5 cm off-road grade coaxial speakers with 2 cm titanium
- » 2882876

XP 1000 '18-19, CREW XP 1000 '19



• IPX67 rated

Kit includes

· Installs in the rear with simple hand

 Connects to either the Dash Audio Kit

or the Premium **Audio Visor**

- sound quality &
- Two 16.5 cm off-road grade coaxial speakers dome tweeters



- mounting hardware/harness and installs in minutes using simple hand tools

XP 1000 '18-19, CREW XP 1000 '19

10 X 16.5 CM 2-WAY VISOR SPEAKERS BY MB QUART

- · Integrated 300-watt amplifier
- \bullet Four 16.5 cm off-road grade coaxial speakers with 2 cm titanium dome tweeters
- Installs easily under the RANGER" roof using simple hand tools
- 6 switch blanks offer convenient locations for additional switched accessories

XP 1000 '18-19, CREW XP 1000 '19



BLUETOOTH[®], APPLE[®] CONTROL, AM/FM DASH STEREO AMPLIFIER BY MB QUART®

· This add-on amplifier is used when adding additional speakers. See charts on following page for when necessary

» 2883408

XP 1000 '18-19, CREW XP 1000 '19

→ LOUD

SPEAKERS

SPEAKERS

DASH STEREO + SPEAKERS

HEAD UNIT 2882750 Dash Stereo HARNESS

XP 1000 '18-19, CREW XP 1000 '19

None Required

HEAD UNIT DASH STEREO & SPEAKERS

ROOF + DOOR + VISOR SPEAKERS



HEAD UNIT

2882750 Dash Stereo

SPEAKERS

2882876 Rear Roof Speakers 2882889 Door Speakers** 2882891 Visor Speakers

HARNESSES

2882904 Polaris PULSE* Roof 6*

XP 1000 '18-19, CREW XP 1000 '19

DOOR + VISOR SPEAKERS



HEAD UNIT

2882750 Dash Stereo

SPEAKERS

2882889 Door Speakers** 2882891 Visor Speakers

HARNESSES

2882904 Polaris PULSE" Roof 6*

XP 1000 '18-19. CREW XP 1000 '19

REAR ROOF + VISOR SPEAKERS



HEAD UNIT

2882750 Dash Stereo

SPEAKERS

2882876 Rear Roof Speakers* 2882891 Visor Speakers

HARNESSES

2882904 Polaris PULSE" Roof 6*

XP 1000 '18-19, CREW XP 1000 '19

VISOR SPEAKERS



HEAD UNIT

2882750 Dash Stereo

SPEAKERS

2882891 Visor Speakers

HARNESSES

2882904 Polaris PULSE" Roof 6*

XP 1000 '18-19, CREW XP 1000 '19

REAR ROOF + DOOR SPEAKERS



HEAD UNIT

2882750 Dash Stereo

SPEAKERS

2882876 Rear Roof Speakers* 2882889 Door Speakers**

HARNESSES

2883408 Amplifier

XP 1000 '18-19, CREW XP 1000 '19

REAR ROOF SPEAKERS



HEAD UNIT

2882750 Dash Stereo

SPEAKERS

2882876 Rear Roof Speakers*

HARNESSES

None Required

XP 1000 '18-19, CREW XP 1000 '19

DOOR SPEAKERS

4 **SPEAKERS**

HEAD UNIT

2882750 Dash Stereo

SPEAKERS

2882889 Door Speakers**

HARNESSES

XP 1000 '18-19, CREW XP 1000 '19

None Required

HARNESS

2879685 Battery Connection

HEAD UNIT

2882030 Dash Radio*

CREW XP 1000 '17-18

*The FM Frequency range is from 88 to 108 and only on the odds (i.e. 88.1, 88.3, etc.).

HEAD UNIT VISOR STEREO

LOUDEST -

REAR ROOF + DOOR SPEAKERS



HEAD UNIT

2882888 Visor Stereo

SPEAKERS

2882876 Rear Roof Speakers* 2882889 Door Speakers**

HARNESSES

2882904 Polaris PULSE* Roof 6*

XP 1000 '18-19. CREW XP 1000 '19



HEAD UNIT

REAR ROOF SPEAKERS

2882888 Visor Stereo

SPEAKERS

2882876 Rear Roof Speakers*

HARNESSES

2882904 Polaris PULSE* Roof 6*

XP 1000 '18-19 CREW XP 1000 '19

DOOR SPEAKERS



SPEAKERS

HEAD UNIT

2882888 Visor Stereo

SPEAKERS

2882889 Door Speakers**

HARNESSES

2882904 Polaris PULSE" Roof 6*

XP 1000 '18-19 CREW XP 1000 '19

VISOR STEREO



SPEAKERS

► LOUD

HEAD UNIT

2882888 Visor Stereo

HARNESSES

2882904 Polaris PULSE" Roof 6*

XP 1000 '18-19, CREW XP 1000 '19

XP 1000 '18-19. CREW XP 1000 '19

POLARIS PULSE" READY ROOF REQUIRED - 3-SEAT: 2882911, 2882912 OR 2882913; CREW: 2883277 OR 2883274 AND POLARIS PULSE" CREW EXTENSION 2993231

*** TOTAL INCLUDES REQUIRED ITEM: 2883231 POLARIS PULSE" CREW EXTENSION





RANGER XP 900 MAKE IT YOURS. WORK HARD AND GET IT DONE with Polaris Engineered Accessories™ for your RANGER®. Start with the ultimate in all-season performance and comfort with the best cab components in the industry. Then add in lighting, wheels, tires, a winch, Glacier® plows



and more. Find everything you need to outfit your trusted partner for the task at hand.



RANGER XP'900 BUILD THE RIGHT TOOL FOR THE JOB.

CAB CON	IFORT WITH	THE
RANGER	PRO SHIELD)™ CAB SYSTEN

Pg 3t
Pg 38
Pg 35
Pg 42
Pg 44
Pg 45

MAKE WORK EASIER WITH THE RIGHT TOOLS FOR THE JOB

□ Polaris® Winches	Pg 54
☐ Rigid® & Pro Armor® Lighting	Pg 64
☐ Kolpin® & Polaris® Hunting Acces	.Pg 76
☐ Cargo Bed Storage Options	Pg 48
☐ GLACIER® Plow Systems	Pg 58
☐ Pro Armor® Wheels & Tires	Pg 66

THE RIGHT STUFF TO MAINTAIN YOUR RANGER®

🗌 Oil & Lubricants	Pg 94
☐ Maintenance Parts	Pa 96

EVERYTHING YOU NEED TO GEAR UP FOR THE RIDE

☐ Apparel & Helmets Pg 106

RANGER XP 900

OVERHEAD

PROTECTION

TO SHIELD AGAINST DRIVING RAIN OR THE BLISTERING SUN, a roof is the first must-have of the Polaris Engineered[™] cab components. Choose from poly, steel or canvas, and get on your way with protective peace of mind.

POLY

Lightweight, durable and impact-resistant. A poly roof can take the abuse of a tough trail and still protect.

ROOF LINERS

Get a touch of premium comfort, reduce cab noise and hide wiring. Roof liners are included with all premium poly

STEEL

For the ultimate in strength and protection.

CANVAS

Lightweight and easy to clean. Canvas roofs install simply and store easily.

PREMIUM ROOF - POLY

- » POLARIS° PURSUIT° CAMO 2882913
- » BLACK 2882912
- XP 900 '13-19, DIESEL '15-18
 * INCLUDES ROOF LINER

SPORT ROOF - POLY TOPSELLER

» BLACK • 2882911 XP 900 '13-19, DIESEL '15-18

PREMIUM ROOF LINER

» 2882914

XP 900 '13-19, DIESEL '15-18

* WORKS WITH 2882911, 2882912, 2882913

HD ROOF - STEEL

» 2879881

XP 900 '13-19, DIESEL '15-18
* ROOF LINER INCLUDED

LIGHTWEIGHT ROOF - CANVAS

» 2879039

XP 900 '13-19, DIESEL '15-18



» BLAUK • 2883274 CREW XP 900 '14-19, CREW DIESEL '15-18

PREMIUM ROOF CREW LINER

» 288345

CREW XP 900 '14-19, CREW DIESEL '15-18

HD ROOF CREW - STEEL

» 588033₁

CREW XP 900 '14-18, CREW DIESEL '15-18

LIGHTWEIGHT ROOF CREW - CANVAS

» 2879898

CREW XP 900 '14-19, CREW DIESEL '15-18

POLARIS ENGINEERED" ADVANTAGES



SEALED COVERAGE

Just as roof shingles overlap for seamless coverage, roofs extend over other cab components to add even more protection against the elements, delivering the best fit and the best seal.



KEEP MOISTURE MOVING

Keep precipitation moving with integrated roof water channels that direct water away from the cab even when you're stationary.



PREMIUM FINISH & OUIETER RIDE

Roof liners provide a clean look by hiding wiring, and absorb noise for a quieter ride.



REVOLUTIONARY INSTALLATION

Roofs install directly into mounting points in the cab frame.

36

ULTIMATE CLARITY WITH GLASS

FOR THE ULTIMATE IN SCRATCH RESISTANCE AND CLARITY,

nothing beats glass. It has the most optical clarity of any windshield material, so you can keep riding regardless of the weather. Reduce the dust swirl from the windshield and roof by adding a rear panel to keep the cab clean and comfortable.



REAR PANELS



REDUCE IN-CAB DUST SWIRL BY ADDING A REAR PANEL

With a windshield and roof installed, turbulent air develops behind the cab. Add a rear panel to reduce dust intrusion from this swirl.

REAR PANEL - SLIDING GLASS

- Sliding window provides ventilation, cab comfort and access to cargo in rear box
- XP 900 '13-19, CREW XP 900 '14-19,





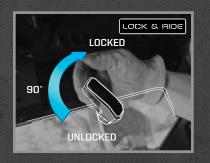
POLARIS ENGINEERED™

ADVANTAGES



MULTI-FUNCTION FEATURES

Venting options are useful for controlling airflow into the cab. This allows you to regulate the temperature inside. A low-profile exterior framework on the windshields gives an unobstructed field of vision.



REVOLUTIONARY INSTALLATION

Every Lock & Ride® windshield utilizes a unique clamp that secures your windshield with the perfect amount of hold for rough trail conditions, yet still allows for easy, tool-less removal.

WINDSHIELDS



TIP-OUT WINDSHIELD - GLASS TOPSELLER

- Offers 3 positions-open, closed
- Tip-out design allows for partial
- · Gas shocks assist in easy opening
- 36Ω° gasket for reliable
- protection and comfort

XP 900 '14-19, CREW XP 900 '14-19, DIESEL '15-18, CREW DIESEL '15-18

ADD ALL-WEATHER VISIBILITY WINDSHIELD WIPER & WASHER SYSTEM

· Automotive-style curved glass · Scratch-resistant safety glass

· Improved interior sound

dampening and optimized

· Bolt-on design installs directly on

• Designated mounting locations



LOCK & RIDE FULL WINDSHIELD - GLASS TOPSELLER

· Provides the highest level of scratch resistance

» 2882191

XP 900 '13-19, CREW XP 900 '14-19, DIESEL '15-18, CREW DIESEL '15-18

WIPER READY

AIRTIGHT GASKET SEAL

RANGER® windshields feature a 360° gasket seal, preventing moisture and dust from entering

VENTING OPTIONS

Venting options are useful for controlling airflow into the cab. This allows you to regulate the temperature inside.



REVOLUTIONARY

Every Lock & Ride® windshield utilizes a unique clamp that secures your windshield with the perfect amount of hold for rough trail conditions, yet still allows for easy, tool-less removal.

DURABLE

POLY PROTECTION

RANGER XP'900

LIGHT AND FLEXIBLE, poly is impact-resistant, providing long-term value and protection. Whether you choose hard coat or general poly, you can hit the trail or job site with confidence, protection, and durability.



WINDSHIELDS



FLIP-DOWN WINDSHIELD - HARD COAT POLY

- Two venting options: fully sealed, flip-down or remove upper half for some protection with
- » 2881919

XP 900 '13-19, CREW XP 900 '14-19,

FULL WINDSHIELD VENTED -**HARD COAT POLY**

- · Frameless design for maximum visibility
- · Added vents for airflow on a hot day or defrosting on a cold day
- » 2883266

XP 900 '13-19, CREW XP 900 '14-19,



ADD ALL-WEATHER VISTBILITY **& WASHER SYSTEM**

WIPER & WASHER SYSTEM **MOUNTING BRACKET**

· Frameless design for maximum visibility

XP 900 '13-19, CREW XP 900 '14-19.

LOCK & RIDE FULL WINDSHIELD -

HARD COAT POLY

» 2207624

» 2883300



FULL WINDSHIELD - POLY

- · Frameless design for maximum visibility
- » 2883278

XP 900 '13-19, CREW XP 900 '14-19, DIESEL '15-18 CREW DIESEL '15-18

HALF WINDSHIELD - POLY

- · Deflects air flow from straight on, but still provides air

XP 900 '13-19, CREW XP 900 '14-19 DIESEL '15-18, CREW DIESEL '15-18

REAR PANELS

With a windshield and roof install turbulent air develops behind the cab. Add a rear panel to reduce dust intrusion from this swirl.

REDUCE IN-CAB DUST SWIRL BY ADDING A REAR PANEL



REAR PANEL - POLY POLARIS' PURSUIT' CAMO NINE

- Strong, thick polycarbonate provides outstanding
- Installs in contours of cab frame with 360° gasketing for outstanding protection, comfort, fit and fini
- » 2883774

XP 900 '13-19, CREW XP 900 '14-19, DIESEL '15-18, CREW DIESEL '15-18

REAR PANEL - POLY CLEAR TOPSELLER

- Strong, thick polycarbonate provides outstanding
- Installs in contours of cab frame with 360° gasketing for outstanding protection, comfort, fit and finish

NEW

XP 900 '13-19, CREW XP 900 '14-19. DIESEL '15-18, CREW DIESEL '15-18



OCK & RIDE REAR PANEL CANVAS/POLY

- Heavy-duty cinch-tight buckles for a snug, secure fit
- Panel installs easily into integrated mounting locations

XP 900 '13-19, CREW XP 900 '14-19. DIESEL '15-18, CREW DIESEL '15-18

INSTALLATION

TIP-OUT WINDSHIELD - POLY

- · 3-position adjustable to control cab airflow
- New improved handle » 2880091
- XP 900 '13-19, CREW XP 900 '14-19, DIESEL '15-18, CREW DIESEL '15-18

PREMIUM POLY DOORS

HINGED & FIXED WINDOW

- The ultimate door offering power • A premium, door offering hinged windows for airflow adjustment in the cab.
 • Front Windows feature Glass

RANGER® CLEARVIEW

RANGER® ClearView Doors

2882188 |

- Deliver nearly uninterrupted visibility and maximum ambient lighting inside the cab
- Clear poly shell extends from the bottom of the door until the upper-hinged glass window

POLY DOORS

POLY REAR DOOR LINERS

· Add comfort, a finished look, reduce interior cab noise.

ZIP WINDOW

CANVAS DOORS

HALF DOORS

- Keep the trail debris out while maintaining great airflow into the cab.
- Heavy-duty steel frame with slam latch fits perfectly to the chassis.

STEEL DOORS



Zip Window Doors -Canvas - Black 2878853 |

Zip Window Doors -Canvas - Polaris" Pursuit" Camo 2882195 |



Half Doors -Steel - Black 2879797 |



POWER WINDOW

Power Window Doors -Poly - Black 2880503 |

Requires Battery Connection Cable

DOES NOT FIT HVAC MODELS DOES NOT FIT CREW MODELS

The Power Window Door is not an available option for the rear, the Fixed Window Door is recommended.



Hinged Window Doors - Hinged Window Doors -

2881460 |

Poly - Black

28**8**1253 |

Fixed Window Doors -Rear - Poly 2879641 T

Fixed Window Doors - Rear Poly - Polaris" Pursuit" Camo 2880641 I

Poly - Polaris" Pursuit" Camo



Poly Rear Door Liners 2882197 I



Zip Window Doors - Rear - Canvas - Black 2879899 |



INSTALLATION

Adding or removing your doors is as simple as dropping them in and pulling them off. Easy, convenient, and takes only seconds to remove the restraint rubber strap.

POLARIS ENGINEERED™

ADVANTAGES

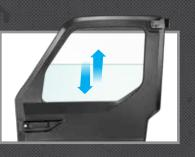
PREMIUM FEATURES Premium finish, solid latches, storage and more.

QUIETER AT IDLE



SOUND DAMPENING DOOR LINERS

Select doors come standard with sound-absorbing liners to help reduce in-cab noise.



UNPRECEDENTED **VENTILATION OPTIONS**

Choose from multiple window options –including power, hinged and zipper windows. This allows you to find the perfect amount of ventilation and temperature regulation.

XP 900 CAB COMFORT



HEATED SEAT SYSTEM

- · Increase your comfort in the colder
- · Installs into stock seats

» 2879271

XP 900 '13-19, CREW XP 900 '14-19. CREW: FITS FRONT SEATS ONLY

♣ Requires Battery Connection Cable

CAB SEAL SYSTEM - 3-PASSENGER / **CREW FRONT**

- Included with Premium Rear Doors
- » 2879385 XP 900 '13-19, CREW XP 900 '14-19, DIESEL

15-18, CREW DIESEL 15-18

CAB SEAL SYSTEM - CREW REAR

& DEFROST SYSTEM TOP SELLER

8-VENT HEATER

- Easily control the climate inside your cab in any season
- Helps defrost windshields and keeps you warm or cool
- Heat and fan dash-mounted controls
- Manual vents

» 5880053

XP 900 '13-19, CREW XP 900 '14-19, DIESEL '15-18, CREW DIESEL '15-18

♣ Requires Battery Connection Cable

NOISE REDUCTION SYSTEM

» 2881508

XP 900 '13-19, CREW XP 900 '14-19, DIESEL '15-18, CREW DIESEL '15-18

EPS SYSTEM (ELECTRIC POWER STEERING)

XP 900 '13-19, CREW XP 900 '14-19, DIESEL '15-18, CREW DIESEL '15-18

ROOF SEAL SYSTEM - 3-PASSENGER

- · Included in all Premium & Poly Doors
- » 2879289

XP 900 '13-19, DIESEL '15-18 · Included with Premium Rear Doors » 2879657 CREW XP 900 '14-19, CREW DIESEL '15-18

POLARIS® RANGER XP® FULL-SIZE SEATSAVER® - SPLIT BENCH SEAT

- · Covers the back & bottom of seat
- » REALTREE XTRA° CAMO 2882352-587 » CARHARTT* BROWN • 2882352-218
- » CARHARTT° GRAVEL 2882352-458
- XP 900 '13-19, CREW XP 900 '14-19, DIESEL '15-18, CREW DIESEL '15-18

CREW: FITS FRONT SEATS ONLY

FULL-SIZE SEATSAVER®- FULL BENCH SEAT

- · Covers the back & bottom of seat
- » REALTREE XTRA® CAMO 2882351-587
- » CARHARTT® BROWN 2882351-218
- » CARHARTT° GRAVEL 2882351-458

XP 900 '13-19, CREW XP 900 '14-19, DIESEL '15-18, CREW DIESEL '15-18 CREW: FITS FRONT SEATS ONLY

XP 900 CAB CONVENIENCE

WINDSHIELD WIPER & WASHER SYSTEM TOPSELLER

XP 900 '13-19, CREW XP 900 '14-19, DIESEL '15-18, CREW DIESEL '15-18

⚠ Requires Battery Connection Cable

HARD COAT POLY WINDSHIELD WIPER & WASHER MOUNTING BRACKET NINE

- Works with Hard Coat Poly Windshields 2883266 & 2883300

XP 900 '13-19, CREW XP 900 '14-19, DIESEL '15-18, CREW DIESEL '15-18

LARGE REAR VIEW MIRROR TOPSELLER



XP 900 '13-19, CREW XP 900 '14-19, DIESEL '15-18, CREW DIESEL '15-18

WIDE ANGLE REAR VIEW MIRROR

- · Large 6.4 cm x 35.6 cm adjustable convex mirrored surface gives you a full-spectrum view

XP 900 '13-19, CREW XP 900 '14-19, DIESEL '15-18, CREW DIESEL '15-18

DOME LIGHT

- · Fits Poly and Premium Roofs only
- » 2879270

XP 900 '13-19, CREW XP 900 '14-19, DIESEL '15-18, CREW DIESEL '15-18

SPEEDKEY®

- · Alternate key governs vehicle speed to 40 kph max. Vehicle owner controls level of power available.
- » 2879988

XP 900 '14-19, CREW XP 900 '14-19

GATED SHIFTER

- Creates positive shift points between forward and reverse gears
- Eliminates accidental shifts to park or high-range

» 2880834 XP 900 '13-19

CREW XP 900 '14-19. **DIESEL '15-18** CREW DIESEL '15-18

REVERSE WARNING ALERT

» 2876228

XP 900 '13-19, CREW XP 900 '14-19, DIESEL '15-18, CREW DIESEL '15-18

DIESEL BLOCK HEATER

» 2880826

DIESEL '15-18, CREW DIESEL '15-18

HORN

XP 900 '13-19, CREW XP 900 '14-19. DIESEL '15-18, CREW DIESEL '15-18

All-in-one solution for giving your USB input and Bluetooth® vehicle a performance-ready compatible for wireless

BLUETOOTH[®], APPLE[®] CONTROL, AM/FM

sound system · AM/FM tuner with external

DASH STEREO & 5 X 13 CM

SPEAKERS BY MB QUART®

- antenna for reliable reception · Powerful 45-watt x 4 channel
- Two off-road grade 13 cm
- System mounts into predesignated mounting locations in the vehicle dash
- Fasily add on other components. to customize system

XP 900 '13-19, CREW XP 900 '14-19, DIESEL '15-18, CREW DIESEL '15-18

A Requires Battery Connection Cable

WATCH.

SHARE.

POLARIS® REMOTE GARAGE DOOR OPENER BY HOMELINK®

- HomeLink" technology allows you to control up to two
- » 5885U85

XP 900 '13-19, CREW XP 900 '14-19, DIESEL '15-18 CREW DIESEL '15-18

Requires Battery Connection Cable



REAR VIEW CAMERA MIRROR

- Mirror automatically switches to a 10 cm back-up display when shifting to reverse

XP 900 '13-19, CREW XP 900 '14-19,

⚠ Requires Battery Connection Cable

STEP 1

ADD A BATTERY CONNECTION CABLE	3-SEAT	CREW
▲ Battery Connection Cable	2879388	2879685

ADD ELECTRICAL SYSTEM ACCESSORIES IN 3 EASY STEPS

WIRING YOUR

XP 900

CTED 2

Polaris® Remote Garage Door Opener by Homelink®

REAR VIEW CAMERA MIRROR

SIEP 2 ADD ACCESSORIES		
POWER WINDOW DOORS	3-SEAT	CREW
Power Window Doors - Poly - Black	2880503	2880503
WINDSHIELD WIPER & WASHER SYSTEM	3-SEAT	CREW
Windshield Wiper & Washer System	2879754	2879754
HEATER & DEFROST SYSTEM	3-SEAT	CREW
8-Vent Heater & Defrost System	2880023	2880023
AUDIO: DASH RADIO*	3-SEAT	CREW
Bluetooth", Apple" Control, AM/FM Dash Stereo & 5 x 13 cm Speakers by MB Quart"	2882030	2882030
DOME LIGHT	3-SEAT	CREW
Dome Light	2879270	2879270
GARAGE DOOR OPENER	3-SEAT	CREW

STEP 3

Rear View Camera Mirror

CONCEAL WIRING FOR A FINISHED, COMFORTABLE LOOK	3-SEAT	CREW
Premium Roof Liner	2882914	2883457

2881483

* The FM Frequency range is from 88 to 108 and only on the odds (i.e. 88.1, 88.3, etc.).

TO ADD LIGHTING, **SEE WIRING INSTRUCTIONS** ON P. 64



2882082

CREW

2881483



ROOFS



SPORT ROOF TOPSELLER

WINDSHIELDS

- Lightweight, rugged polyethylene construction
- Offers protection from sun and rain
- » 2877946 570 FULL-SIZE '16-19
- » CREW 2878755
- CREW 570 FULL-SIZE '16-19

BIMINI SOFT TOP

- Tight-fitting canvas soft top with easy on/
- · Lightweight 600 denier, solution-dyed polyester construction
- » 2876963-067

570 FULL-SIZE '16-19

ROOF/REAR PANEL



CANVAS ROOF/REAR PANEL

- · Constructed from premium, moldresistant polyester with IIV stabilizers
- · Durable, heat-sealed vinyl window for crack
- » 2883471
- 570 FULL-SIZE '16-19
- » 2877833-067

CREW 570 FULL-SIZE '16-19

DOORS

RANGER® CANVAS DOORS

- · Constructed from premium, mold-resistant polyester with UV stabilizers
- Durable, heat-sealed vinyl window for crack resistance
- · Zip-down windows for adjustable ventilation
- » 2876962-067

570 FULL-SIZE '16-19



PROTECTION

- Provides frontal impact resistance and headlight protection
- Durable, scratchresistant black
- powdercoated finish

BRUSHGUARDS

» FRONT • 2881662

570 FULL-SIZE '16-19, CREW 570 FULL-SIZE '16-19

HORN

REVERSE BEEPER

» 2875048 » 2880173 570 FULL-SIZE '16-19

570 FULL-SIZE '16-19

· Can be used with accessory winch or plow

· Does not interfere with

rear cargo drop gate

» REAR • 2881661

REAR PANEL

POLY WINDSHIELD

- · Optical-grade, 5.9 mm-thick polycarbonate for outstanding protection and visibility
- » HARD COAT 2879489 570 FULL-SIZE '16-19, CREW 570 FULL-SIZE '16-19
- » GENERAL PURPOSE 2876958 570 FULL-SIZE '16-19, CREW 570 FULL-SIZE '16-19

HALF WINDSHIELD

- Durable, optical-grade 4.5mm-thick polycarbonate for impact-resistance
- · Half-height design delivers improved airflow for hot/dusty conditions
- · Retains sporty, rugged look
- » 2878756

570 FULL-SIZE '16-19, CREW 570 FULL-SIZE '16-19

POLY REAR PANEL

· Constructed from thick, impact resistant polycarbonate Scratch-resistant for

vears of clear vision

- Delivers protection from the elements and a quieter ride
- Contoured design eliminates nerimeter framework for full

570 FULL-SIZE '16-19, CREW 570 FULL-SIZE '16-19

LOCK & RIDE

☐ Windshield ☐ Rear Panel ☐ Doors

CAB COMFORT WITH THE

RANGER ° CAB SYSTEM

☐ Roof/Rear Panel

☐ Roof

MAKE WORK EASIER WITH THE RIGHT TOOLS FOR THE JOB

☐ Polaris® Winches Pg 54 ☐ Rigid® & Pro Armor® Lighting Pg 64 ☐ Kolpin® & Polaris® Hunting Acces. Pg 76 ☐ Cargo Bed Storage Options Pg 48

RANGER 570 FULL-SIZE

BUILD THE RIGHT TOOL FOR THE JOB.

☐ GLACIER® Plow Systems Pg 58 ☐ Pro Armor® Wheels & Tires Pg 66

THE RIGHT STUFF TO **MAINTAIN YOUR RANGER®**

☐ Oil & Lubricants Pg 94 ☐ Maintenance Parts Pg 96

EVERYTHING YOU NEED TO GEAR UP FOR THE RIDE

☐ Apparel & Helmets Pg 106







LOCK & RIDE



EXCLUSIVELY ON POLARIS® VEHICLES, LOCK & RIDE® ACCESSORIES LET YOU

OUICKLY CHANGE FROM ONE TASK TO ANOTHER WITH HUNDREDS OF OPTIONS.







TIP-DOWN HEADACHE RACK

- · Rack tips down for additional storage solutions with space below and multiple tie-down points
- Lightweight and heavy-duty rack protects the cab of your \textit{RANGER}^* and lets you haul even more

» 2881531

XP 1000 '17-19, CREW XP 1000 '17-19, XP 900 '13-19, CREW XP 900 '14-19, DIESEL '15-18, CREW DIESEL '15-18, 570 FULL-SIZE '16-19, CREW 570 FULL-SIZE '16-19 (DOES NOT FIT HIGHLIFTER MODELS)



- · Comes standard with a support bar that ties the two sides together for a sturdy cargo hold.
- Designed to attach to the Lock & Ride" Tip-Down Headache Rack for additional support and three-sided containment
- · Adjustable utility hooks provide more options for hanging tools, cords or gear

XP 1000 '17-19, CREW XP 1000 '17-19, XP 900 '13-19, CREW XP 900 '14-19, DIESEL '15-18, CREW DIESEL '15-18, 570 FULL-SIZE '16-19, CREW 570 FULL-SIZE '16-19



LOCK & RIDE **BED RAILS**

- Heavy-duty steel construction with a rugged powder-coat finish
- · Features several additional tie-down points for load securing options

» 2881532

XP 1000 '17-19, CREW XP 1000 '17-19, XP 900 '13-19, CREW XP 900 '14-19, DIESEL '15-18, CREW DIESEL '15-18, 570 FULL-SIZE '16-19, CREW 570 FULL-SIZE '16-19



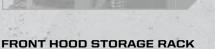
BED EXTENDER/DIVIDER

- · Extend or divide the cargo box
- Installs in any location in the box
- Multiple tie-down points available to secure cargo
- » 2882752

XP 1000 '18-19, CREW XP 1000 '19

» 2879117

CREW XP 1000 '17-18, XP 900 '13-19, CREW XP 900 '14-19, DIESEL '14-18-18, CREW 570 FULL-SIZE '17-19



- Front curve helps keep cargo in place when traveling
- · Provides additional protection
- Fully integrated pivots to gain under-hood access
- » 2882690
- XP 1000 '18-19, CREW XP 1000 '19
- » 2881459
- CREW XP 1000 '17-18, XP 900 '13-19, CREW XP 900 '14-19, DIESEL '15-18, CREW DIESEL '15-18

LOCK & RIDE OUICKSTRAP

- The Quickest and Most Secure
 Way to Mount Polaris' Accessories
- » 2882187
- ALL COOLERS, RANGER® CARGO BOXES

LOCK & RIDE D-RINGS

- The most versatile Lock & Ride® accessory - add as many as you need to secure your cargo with bungee cords or straps
- » 2881545 ALL RANGER® CARGO BOXES

NEW 3.8 CM X 1.5 M 2,495 KG **RATCHET STRAP**

- · Heavy duty webbing
- 2,495 kg Maximum Load
 / 831 kg Working Load
- 2 Pack
- » 2884031

NEW 5.1 CM X 6.1 M 4,536 KG

- · Heavy duty webbing
- 4,536 kg Maximum Load
 / 1,497 kg Working Load

RATCHET STRAP

- Floating D-Rings
- Double J-Hooks
- » 2884032

¹ Storage box at front of cargo box if not used with Tip-down Headache Rack ² Storage box at front of cargo box ³ Tool Rack at front of cargo box

BUILTIO ALLINIO RE

75+ COMBINATIONS

BANGER

STORAGE MATRIX

K & RIDE Bed Extender

K & RIDE Cargo Bed

OCK & RIDE 227 Liter Boomless

Utility Spraye

Cargo Bed Mat

XP 1000

XP 900

570 FULL-SIZE

TO MAKE IT YOUR OWN

2881531

2881531

2882177

2883279

2881532

2881533

2881312

2882157

2879354

2882177

2882752

2883279

2881532

2881533

With a full line of Lock & Ride® accessories, you can haul more and do more. Use the chart below to see

what combinations work together.

2881312

2882157

2879354

2879799

2882353

2881484

TASK-SPECIFIC TOOLS



LOCK & RIDE TOOL RACK

· Attach on the inside or outside of the cargo bed

XP 1000 '17-19, CREW XP 1000 '17-19, XP 900 '13-19, CREW XP 900 '14-19, DIESEL '15-18, CREW DIESEL '15-18, 570 FULL-SIZE '16-19, CREW 570 FULL-SIZE '16-19

ORGANIZE & PROTECT



LOCK & RIDE SPARE TIRE MOUNT

· Be ready for an unexpected flat with a spare that's conveniently along for the ride

» 2881529

XP 1000 '17-19, CREW XP 1000 '17-19, XP 900 '13-19, CREW XP 900 '14-19. 570 FULL-SIZE '16-19 CREW 570 FULL-SIZE '16-19



LOCK & RIDE WIRE SPOOLER

- Designed for a variety of wire spool sizes, does not work with barbed wire due to size of spools
- · Manual crank or accepts cordless drill
- · Mount post for hydraulic or manual fence post driver

XP 1000 '17-19, CREW XP 1000 '17-19, XP 900 '13-19, CREW XP 900 '14-19, DIESEL '15-18, CREW DIESEL '15-18, 570 FULL-SIZE '16-19, CREW 570 FULL-SIZE '16-19

CHAINSAW MOUNT

· Can be secured to the outside of the bed wall so your chainsaw is within reach at all times

» 2879354

XP 1000 '17-19, CREW XP 1000 '17-19, XP 900 '13-19, CREW XP 900 '14-19. 570 FULL-SIZE '16-19, CREW 570 FULL-SIZE '16-19



THE RIGHT TOOL
FOR THE JOB



BOOMLESS UTILITY SPRAYER - 227 LITER

» 2879799 ·

XP 1000 '17-19, CREW XP 1000 '17-19, XP 900 '13-19, CREW XP 900 '14-19, DIESEL '15-18, CREW DIESEL '15-18, 570 FULL-SIZE '16-19, CREW 570 FULL-SIZE '16-19

BED ESSENTIALS

CARGO BOX LIFT

» 2882895

XP 1000 '18-19, CREW XP 1000 '19

» 2882291



CARGO BED MAT

· Non-slip surface to better secure loads & keep cargo bed clean

» 2882751

XP 1000 '18-19, CREW XP 1000 '19

» 2881484

CREW XP 1000 '17-18, XP 900 '13-19, CREW XP 900 '14-19, DIESEL '15-18, CREW DIESEL '15-18, 570 FULL-SIZE '16-19, CREW 570 FULL-SIZE '16-19



FIRE EXTINGUISHER HOLDER

Only holds a 8.26 cm diameter extinguisher

· Quick release strap allows for easy use

» 2882158

XP 1000 '17-19, CREW XP 1000 '17-19, XP 900 '13-19, CREW XP 900 '14-19, DIESEL '15-18, CREW DIESEL '15-18 570 FULL-SIZE '16-19, CREW 570 FULL-SIZE '16-19

RIDE & REPAIR **ESSENTIALS KIT**

» 2881207



LOCK & RIDE CARGO BED

· Haul more with your RANGER* and keep your items or

ENCLOSURE SYSTEM

- · Builds with Lock & Ride" anchors so it can store flat
- · Top can be used as a tonneau cover

XP 1000 '17-19. CREW XP 1000 '17-19. XP 900 '13-19, CREW XP 900 '14-19, DIESEL '15-18, CREW DIESEL '15-18, 570 FULL-SIZE '16-19, CREW 570 FULL-SIZE '16-19 (DOES NOT FIT HIGHLIFTER MODELS)



OCK & RIDE STORAGE BOX

- · Enough room to store all the tools you need to get
- Internal organizational dividers keep gear from
- · Easily detaches from vehicle

» 2883279

XP 1000 '17-19. CREW XP 1000 '17-19. XP 900 '13-19, CREW XP 900 '14-19, DIESEL '15-18 CREW DIESEL '15-18 570 FULL-SIZE '16-19, CREW 570 FULL-SIZE '16-19



RANGER® GEAR VAULT

- Designed for a perfect fit in the cargo bed for the Full-Size RANGER*, can also be used in other trucks
 - · Water-resistant design, with two easy-to-pull handles with locking middle handle and two adjustable dividers to meet your hauling needs
 - Integrated top depressions allow for an exact fit for the Lock 6 Ride" Dog Kennel, Polaris Northstar" Coolers (28 6 57 L), 19 L buckets and more

XP 1000 '17-19, CREW XP 1000 '17-19. XP 900 '13-19, CREW XP 900 '14-19, DIESEL '15-18, CREW DIESEL '15-18, 570 FULL-SIZE '16-19, CREW 570 FULL-SIZE '16-19

TOW & HAUL



TRAILER BALLS 2" BALL MOUNT

» 1 ⁷/₈" WITH ³/₄" SHANK 2877602



» 2" RECEIVER



» 2" X 2" RECEIVER

» 1 ¼" X 1 ¼" RECEIVER

3:1 HITCHES /NEW

» 1 %" REPLACEMENT BALL 2830524 ALL RANGER® MODELS



- Standard 2" receiver mount bolts directly to the frame
- UTV attachment works with Polaris® bumpers
- Rated at 100 lb tongue weight and 1000 lb towing
- » 2882782

XP 1000 '18-19, CREW XP 1000 '19

CREW XP 1000 '17-18, XP 900 DIESEL '15-18 CREW DIESEL '15-18



PROTECT YOUR INVESTMENT


THE BEST WAY TO PROTECT

your RANGER® is with durable, rugged Polaris® brushguards and guards. Engineered for heavy-duty use, these items are your best line of defense against unexpected encounters, and will keep you going strong even when on the toughest job.











ROCK GUARD WITH STEP NINE

- Reliable, hard-working protection for edges of vehicle
- · Integrated step with boot scraper
- · Mounts directly to the frame, instead of underneath, for maximum ground clearance
- Black e-coat and durable black powdercoated finish.
- » 3-SEAT 2882530
- » CREW 2883398
- XP 1000 '18-19
- CREW XP 1000 '19

XP ROCK GUARD WITH STEP

- · Durable, stamped plate steel construction
- · Provides additional protection to side of vehicle
- Integrated boot scraper helps keep interior clean » 3-SEAT • 2878843
- XP 900 '13-19, DIESEL '15-18

» CREW •2879622

CREW XP 1000 '17-18, CREW XP 900 '14-19,

EXTREME BRUSHGUARDS

PERFECT FOR: MAXIMUM PROTECTION, INTEGRATED MOUNTING POINTS





» FRONT • 2879201

» REAR • 2878842 CREW XP 1000 '17-18, XP 900 '13-19, CREW XP 900 '14-19, DIESEL '15-18, CREW DIESEL '15-18

HMW SKID PLATE

- Strong, 6.4 mm thick lightweight HMW (high molecular weight) polyethylene construction withstands off-road impacts, protecting vehicle components
- Molded specifically for the *RANGER* XP^{*} underbody for sure fit S low-profile presence
- Bolts quickly 6 easily into designated, integrated installation locations

XP 900 '13-19, DIESEL '15-18

HMW A-ARM GUARDS

- Strong, 6.4 mm thick, durable, lightweight HMW (high molecular weight) polyethylene construction
- Easy bolt-on design with mounting hardware included
- » FRONT 2882784 XP 1000 '18-19, CREW XP 1000 '19
- » REAR 2882787
- » FRONT 2880553
- CREW XP 1000 '17-18, XP 900 '13-19, CREW XP 900 '14-19, DIESEL '15-18, CREW DIESEL '15-18
- » REAR 2880554

CREW XP 1000 '17-18, XP 900 '13-19, CREW XP 900 '14-19, DIESEL '15-18, CREW DIESEL '15-18

RANGER® XP 900 SHOWN

STANDARD BRUSHGUARDS

PERFECT FOR: INCREASED PROTECTION AROUND LIGHTING AND FENDERS







» REAR • 2882529 » FRONT • 2882531 XP 1000 '18-19, CREW XP 1000 '19 FRONT BRUSHGUARD DOES NOT FIT HIGHLIFTER MODELS




CREW XP 1000 '17-18, XP 900 '13-19, CREW XP 900 '14-19, DIESEL '15-18, CREW DIESEL '15-18 FRONT BRUSHGUARD DOES NOT FIT HIGHLIFTER MODELS

4.4 CM DIAMETERTSTEEL TUBE CONSTRUCTION

INSTALLS DIRECTLY

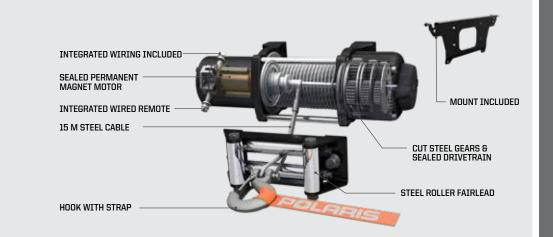
TO STOCK BUMPER

PREMIUM FEATURES FOR TOP-OF-THE-LINE POWER



PRO HEAVY DUTY SERIES





POLARIS® WINCHES
ARE FULLY SEALED
TO KEEP OUT WATER,
DUST AND OTHER
DEBRIS.



TESTED **1,200+**PULLS AT MAX LOAD,
IT WORKS WHEN YOU
NEED IT TO



SEALED MOTOR 8
HEAVY DUTY GEARS
OPERATE FULLY
SUBMERGED
UNDERWATER



BUILT TO WITHSTAND
-29°C
TEMPERATURES



MILITARY
TESTED 8
APPROVED



PRO HEAVY DUTY SERIES

HEAVY DUTY SERIES

TOUGH, DEPENDABLE,

PRO HEAVY DUTY SERIES

PREMIUM FEATURES FOR

TOP-OF-THE-LINE POWER





Winch ready to install out of the box. Attached to mount and pre-wired.

Offered on RANGER XP® 1000 MY18-19, and RANGER CREW® XP 1000 MY19.



3 STEPS FOR ADDING A WINCH:

15 m range wireless remote control with unique code for interference-free operation



- · Lightweight & Easy to Handle
- Superior Flexibility
- · Greater Strength than Steel Cable
- 15 m Long

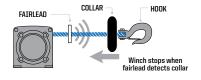
1 FIND YOUR MACHINE

AUTO STOP TECHNOLOGY

Auto Stop Technology stops winch at end of pull to prevent driveline stress and plow overlifting

2 CHOOSE BETWEEN POLARIS® PRO HD

3. Set Winch Dial to ROPE RECOVERY (H)



HEAVY DUTY SERIES PULLING POWER FOR

EVERYDAY USE & PERFORMANCE



- · Cut steel gears for improved durability
- · Steel spool can handle extreme loads
- 40% guieter near-silent free spooling
- Sealed motor and drivetrain
- High-powered contactor
- Integrated wiring and mount plates ensure perfect fit

OR POLARIS® HD WINCH

3 ADD CABLES

St. 1-10 St. 1 T. St. St. St. St. St. St. St. St. St. St						
			PRO HEAVY DUTY SERIES	I-II) HEAV	Y DUTY SERIES	
	MODEL	2,722 KG WINCH SERIES	2,041 KG WINCH SERIES	2,041 KG WINCH SERIES	1,588 KG WINCH SERIES	REQUIRED BATTERY CONNECTION CABLES
	XP 1000 18-19 CREW XP 1000 19	2882710	2882711	2882714		STANDARD ON ALL MODELS
CREW XP 1000 '17-18 XP 900 '13-19 CREW XP 900 '14-19 DIESEL '15-18 CREW DIESEL '15-18 570 FULL SIZE '16-19 CREW 570 FULL-SIZE '16-19	XP 900 13:19 CREW XP 900 14:19 DIESEL 15:18	2882237	2882236	2881667		3-Seat Models: 2879388 Crew Models: 2879685
	570 FULL SIZE '16-19 CREW 570 FULL-SIZE '16-19		2882238		TOPSELLER 2881669	3-Seat Models: 2879388 Crew Models: 2879685
	570 15-19 CREW 570-4 15-19 500 17-19		2882238		TOP SELLER / 2881669	2-Seat Models: 2879990 Crew Models: 2880929

UPGRADE YOUR POLARIS® HD WINCH **ACCESSORIES**

POLARIS® WIRELESS WINCH REMOTE

- · Allows for remote operation of Polaris" HD winch
- Up to 15 m range with LED indicator
- · Direct plug and play operation
- » 2879316

Works with 2881667, 2881669

Works with Polaris® HD 2,041 kg Winch 2882714

POWER CONTROLLER

- Control your winch and plow hydraulics directly from the shift knot
- Ideal for plowing; lift and angle directly at your fingertips
- XP 1000 '18-19, CREW XP 1000 '19 CONTROLS HYDRAULICS, DOES NOT CONTROL WINCH

CREW XP 1000 '17-18, XP 900 '13-19, CREW XP 900 '14-19, DIESEL '14-18-18, 570 FULL-SIZE '17-19, 570 '14-19, CREW 570-4 '14-19, 500 '11-19, EV '11-19, EV LI-ION '18

AUTO STOP TECHNOLOGY WINCH UPGRADE



- Machined from billet aluminum and weighs less than common steel fairleads
- · Installs easily in place of stock fairlead
- Requires synthetic winch rope (not included) (not compatible with steel cable)
- Works with Polaris® HD 2,041 kg Winch 2881667
- » 2881693
- Works with Polaris® HD 1,588 kg Winch 2881669
- Works with Polaris* HD 2,041 kg Winch 2882714

POLARIS WIRED WINCH REMOTE CONTROL

- Must order remote handle and socket together.
- » REMOTE HANDLE 4013466
- Works with all models
- » SOCKET 4017102
- XP 1000 '18-19, CREW XP 1000 '19
- » SOCKET 4014228
- All RANGER® Models Except those listed for 4017102

SYNTHETIC **WINCH ROPE**

2,722 KG » **2879188**

2,041 KG » 2879187

1,588 KG (WITH HOOK) » 2878888 NEW



PLOW SYSTEM

EASILY CONQUER **WINTER'S WORST**

Install a Polaris® Glacier® plow system and move some serious snow when winter's wrath comes calling. Only with a Glacier® plow do you get drive up and plow capability with simple Lock & Ride® installation and removal. Choose from the unbeatable capability of the top-of-the-line Glacier® Pro HD, or get amazing performance and value with the Glacier® HD.



THE POLARIS ENGINEERED ADVANTAGE

LOCK & RIDE INSTALLATION



ROBUST PLOW FRAME

Constructed of heavy-duty steel with e-coated rust protection, giving you a durable system you can rely on season after season.




SHEAR PIN PROTECTION



BLADE MATERIAL

increased rigidity or a lightweight non-stick, poly blade that's easier on plowing surfaces.



CONVENIENT CONTROL



PLOW SYSTEM

HYDRAULIC CONTROL FOR EXTREME

A robust frame and tough blades, combined with a convenient hydraulic angle system. allow your Glacier® Pro HD to move serious snow while you remain comfortable. Thanks to Lock & Ride® technology, the Pro HD comes standard with a convenient kickstand attachment to the plow frame, giving you the easiest attachment.

RANGER XP® 1000 EPS

OPTIONAL HYDRAULIC CONTROL

LOCK & RIDE

DRIVE-UP. LINK UP.

Control the blade without leaving the comfort of your cab by adding hydraulic lift and angle systems exclusive to Glacier® Pro HD.

The auto-retracting frame kickstand allows for convenient drive-in plow frame hook-up.



3-SEAT & CREW GLACIER® PRO HD »183 CM Blades »Choice of poly or steel »Hydraulic lift & angle system option

183 CM POLY BLADE

SELECT ACCESSORIES

HYDRAULIC LIFT SYSTEM

2-SEAT & CREW **570 FULL-SIZE & CREW**

GLACIER® PRO HD »183 CM OR 168 CM Blades

»Choice of poly or steel » Hydraulic angle system option



183 CM STEEL BLADE

Durable poly and steel blades are designed to push more. Choose a steel blade for longevity and increased rigidity or a lightweight non-stick, poly blade that's easier on plowing surfaces.

HYDRAULIC CONTROL FOR EXTREME SNOW REMOVAL

A robust frame and tough blades, combined with the option to add hydraulic controls, allow your Glacier® PRO HD to move serious snow while you remain comfortable. Thanks to Lock & Ride® technology, the PRO HD comes standard with a convenient kickstand attachment to the plow frame, giving you the easiest

	STEP 1 SELECT A MOUNT	STEP 2 SELECT A FRAME	STEP 3 SELECT PLOW CONFIGURATION		STEP 4 SELECT A BLADE
MODELS	MOUNT	FRAME	HYDRAULICS	WINCHES	BLADES
XP 1000 MY18-19 CREW XP 1000 MY19	Not Required Integrated into Factory Bumper	2883255 Track Extension 2879871 Plow Kickstand 2207382	Hydraulic Lift System 2883410 Hydraulic Angle System 2883409 Power Controller Required for hydraulic components 2883247	Polaris* PRO HD 2,722 kg Winch 2882710 Polaris* PRO HD 2,041 kg Winch 2882711	183 cm Poly 2879317 183 cm Steel 2879874
XP 900 MY13-19 CREW XP 900 MY13-19 XP 1000 MY17 CREW XP 1000 MY17-18	2879106	Replacement Shear Pin 2204829	Hydraulic Lift System 2879220 Hydraulic Angle System 2879224 Power Controller Required for hydraulic components 2879227	Polaris* PRO HD 2,722 kg Winch 2882237 Polaris* PRO HD 2,041 kg Winch 2882236	183 cm Poly 2879317 183 cm Steel 2879874

PLOW BLADE SNOW DEFLECTOR

- » 183 CM · 2858541
- » 168 CM · 2879866
- » 152 CM 2871808

QUICK RELEASE SKID SHOES

- · Helps prevent blade wear
- · Hardened steel for industrial strength
- » PRO HD 2205071

COIL SPRING SPACER

- · Keep the front end of the vehicle up and improve ride quality when using a plow on strut or A-arm vehicles
- » 2872655



HYDRAULIC CONTROL FOR EXTREME SNOW REMOVAL

A robust frame and tough blades, combined with the option to add hydraulic controls, allow your Glacier® PRO HD to move serious snow while you remain comfortable. Thanks to Lock & Ride® technology, the PRO HD comes standard with a convenient kickstand attachment to the plow frame, giving you the easiest attachment.

	STEP 1 SELECT A MOUNT	STEP 2 SELECT A FRAME	STEP 3 SELECT PLOW CONFIGURATION		STEP 4 SELECT A BLADE
MODELS	MOUNT	FRAME	HYDRAULICS	WINCH	BLADES
570 FULL-SIZE MY16-19 CREW 570 FULL-SIZE MY16-19	2880261	2880260 Track Extension 2880267 Replacement Shear Pin 2205527	Hydraulic Angle System 2880266 Power Controller Required for hydraulic components 2879227	Polaris* PRO HD 2,041 kg Winch 2882238	183 cm Steel 2880270 168 cm Poly 2880269 168 cm Steel 2880268
570/500/ETX MY10-19 CREW 570 MY10-19 LI-ION EV & EV MY15-19	2880261		Hydraulic Angle System 2880266 Power Controller Required for hydraulic components 2879227	Polaris* PRO HD 2,041 kg Winch 2882238	183 cm Steel 2880270 168 cm Poly 2880269 168 cm Steel 2880268

WEAR BARS

- Protect your plow blade » 183 CM 2204976 and minimize wear on the actual blade by
 - » HD 183 CM 2879875 •
- » 168 CM · 2879867 · » HD 168 CM · 2879868 ·
- » 152 CM · 2871806 ·

PLOW MARKER

- · Helps driver monitor
- » 2204974 plow blade position
- · Sold in pairs
- » 2872726

PLOW LINK

*GLACIER HD

PLOW SYSTEM

MAKE QUICK WORK OF

THE SMALLER JOBS

Move some snow with the robust and capable Glacier® HD plow system, and discover why a major snowfall can be a the highlight of your week. With a robust frame, beefy poly and steel blade options, convenient Lock & Ride* mounting and dismounting and amazing value, Glacier® HD is a great choice in the dead of winter.



3-SEAT & CREW GLACIER® HD »183 CM OR 168 CM Blades »Choice of poly or steel »Manual angle system standard

2-SEAT & CREW **570 FULL-SIZE & CREW**

GLACIER® HD »168 CM Blades »Choice of poly or steel »Hydraulic angle system option





183 CM STEEL BLADE

BLADE MATERIAL

Durable poly and steel blades are designed to push more. Choose a steel blade for longevity and increased rigidity or a lightweight non-stick, poly blade that's easier on plowing surfaces.

	STEP 1 SELECT A MOUNT	STEP 2 SELECT A FRAME	STEP 3 SELECT A LIFT METHOD	STEP 4 SELECT A BLADE
MODELS	MOUNT	FRAME	WINCHES	BLADES
XP 1000 MY18-19 CREW XP 1000 MY19	Not Required Integrated into Factory Brushguard	2882927 Replacement Shear Pin 2205527	Polaris* HD 2,041 kg Winch 2882714	183 cm Steel 2880270 168 cm Poly 2880269 168 cm Steel 2880268
XP 900 MY13-19 CREW XP 900 MY13-19 XP 1000 MY17 CREW XP 1000 MY17-18	2879106		Polaris° HD 2,041 kg Winch 2881667	183 cm Steel 2880270 168 cm Poly 2880269 168 cm Steel 2880268

SELECT ACCESSORIES

PLOW BLADE SNOW DEFLECTOR

- » 183 CM · 2858541
- » 168 CM · 2879866
- » 152 CM · 2871808

QUICK RELEASE SKID SHOES

- · Helps prevent blade wear
- · Hardened steel for industrial strength
- » PRO HD 2205071

COIL SPRING SPACER

- · Keep the front end of the vehicle up and improve ride quality when using a plow on strut or A-arm vehicles
- » 2872655



	STEP 1 SELECT A MOUNT	STEP 2 SELECT A FRAME	STEP 3 SELECT A LIFT METHOD	STEP 4 SELECT A BLADE
MODELS	MOUNT	FRAME	WINCHES	BLADES
570 FULL-SIZE MY16-19 CREW 570 FULL-SIZE MY16-19	2879105	2882927 Replacement Shear Pin 2205527	Polaris* HD 1,588 kg Winch 2881669	168 cm Poly 2880269 168 cm Steel 2880268
570/500/ETX MY10-19 CREW 570 MY10-19 LI-ION EV & EV MY15-19	2879105	- LLUGOLI I	Polaris* HD 1,588 kg Winch 2881669	168 cm Poly 2880269 168 cm Steel 2880268

WEAR BARS

- Protect your plow blade » 183 CM 2204976 and minimize wear on
- » HD 183 CM · 2879875 · the actual blade by
- » 168 CM · 2879867 ·
- » 152 CM · 2871806 · » HD 168 CM · 2879868 ·

PLOW MARKER

- · Helps driver monitor
- plow blade position
- · Sold in pairs
- » 2872726

PLOW LINK

» 2204974

to mount perfectly to your Polaris Engineered™ bumper, roof or other mounting point

• TESTED for maximun • TRUSTED to not overtax your machine

PRO ARMOR

ADVANCED TECH

RIGID® lights are driven by Aluminum PCB Smart Boards™. 6063-T5 aircraft aluminum extruded housings and Tiger Drylac® UV protection polyester powdercoating. Our lighting is ECE Certified.

EXCLUSIVE OPTICS

RIGID® lights feature impactresistant polycarbonate lenses for a 100% water/dustproof seal.

LIGHT BAR TYPES



Sleek, powerful, low-profile (under 5 cm tall). Lights extreme distances with low energy usage. Available in 25.4 cm & 81.3 cm



D-SERIES PRO

Compact to fit almost anywhere with high output and low energy usage. Available in Driving, Flood & Spot

RUGGED CONSTRUCTION

Pro Armor® lights are designed to be big and beefy with an aggressive style all their own, and housed in IP67 marinegrade rated UV polyester powdercoating. Our lighting is ECE Certified.

COMBO

MASSIVELY BRIGHT

Pro Armor® builds bright lights designed for any riding experience. All that power is directed through heat dissipating aluminum for streamlined heat management.



DUAL-ROW LED LIGHT BARS

The most spread and farthest illumination downrange. Easy to mount.

Available in Cube, 25.4 cm, 50.8 cm, 8 76.2 cm



SINGLE-ROW LED LIGHT BARS

Powerful, compact, low-profile light bars with sleek look.

Available in 27.9 cm, 83.8 cm, & 101.6 cm

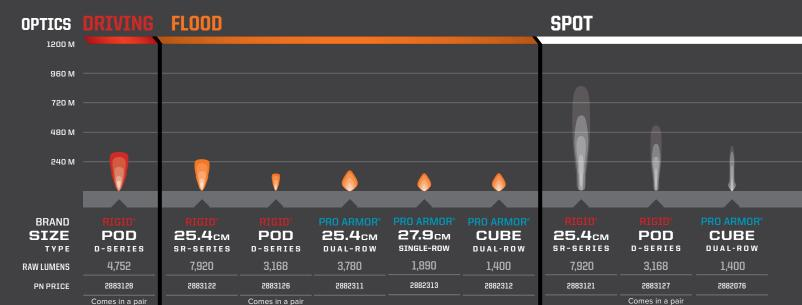


CUBE LED LIGHTS

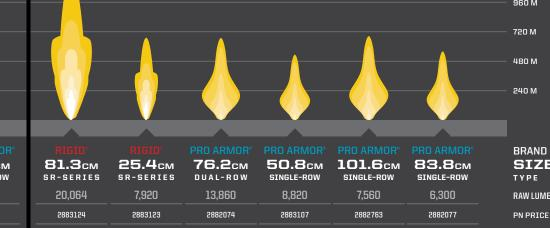
Small size allows mounting in strategic locations for added lighting. Available in Flood & Spot

LIGHT BAR OPTIONS

SR-SERIES PRO







960 M 720 M 480 M 240 M

OPTICS

1200 M

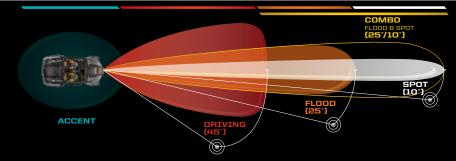
SIZE

RAW LUMENS

BUILD YOUR VISION

Consider the Optics, Angle & how you will use your vehicle to choose the right light or set of lights.

OPTICS Light angle	ACCENT	DRIVING (45°)	FLOOD (25°)	SPOT (10°)	COMBO (25/10°)
DRIVING SPEED	All	Slow	Medium	Fast	Medium to Fast
BEAM	Diffused glow	Extra-wide	Wide/Shorter	Concentrated/Long	Inner Spot & Outer Flood
RECOMMENDED Mounting	Low/Wheel well	All points	Low 6/or rear	High points	All points
TERRAIN & Riding Style	Added style & personalization in any terrain	All riding & utility	Wide-open terrain or trails & utility	Trail & tight conditions	All riding & utility



ADD A HARNESS TO MOUNT YOUR LIGHTS

		LIGHT BAR SET-UPS		
MODEL	1 LIGHT IN 1 LOCATION ON 1 SWITCH	2 LIGHTS IN 2 LOCATIONS ON 1 SWITCH	2 LIGHTS IN 2 LOCATIONS ON 2 SWITCHES	
2014-2019 ALL MODELS EXCEPT XP 1000 '18-19 6 CREW XP 1000 '19	A Requires Battery Connection Cable LIGHT BAR HARNESS 2882209	A Requires Battery Connection Cable LIGHT BAR HARNESS 2882209 Y-HARNESS 2879860	A Requires Battery Connection Cable LIGHT BAR HARNESS (x2) 2882209	
XP 1000 '18-19, Crew '19	SEE PAGE 27 FOR TO THE SECONDECTIONS			

▲ BATTERY CONNECTION CABLES

3-SEAT & CREW 2-SEAT & CREW

- » 3-SEAT 2879388 XP 900 '13-19, DIESEL '15-18 » CREW • 2879685
- CREW XP 1000 '17-18. CREW XP 900 '14-19, CREW DIESEL '15-18

» 2-SEAT • 2879990 570 '15-19, 500 '17-19 » CREW • 2880929

CREW 570-4 '15-19

ACCENT LIGHTING

ACCENT LIGHTS

- Kit includes four LEDs and all harnessing/ switching required
- Single light can be added on to the kit
- Durable off-road ready construction that is both dust- and water-resistant
- Control hub and complete instructions included

RED	2880500 ·	2880532 •
BLUE	2880506 ·	2880533 •

CREW XP 1000 '17-18, XP 900 '13-19, CREW XP 900 '14-19, DIESEL '15-18, CREW DIESEL '15-18

PRO ARMOR 4

Polaris® 8 Pro Armor® developed a deep partnership thanks to having similar histories and a passion for producing products that enhance vehicle performance. Each wheel & tire Pro Armor® designs and engineers for Polaris® Off-Road Vehicles performs perfectly in the intended environment for its intended use. Developed, tested and produced in partnership so you can tackle the terrain ahead.

TRIPLE-BELTED SIDEWALLS

Sidewalls can be a vulnerable area of any off-road tire. Thanks to reinforced construction in this critical area, Pro Armor® resists when others fail.

10-PLY

Pro Armor® builds the toughest tires to keep you running when the terrain turns tough. A higher ply rating means added protection.

INNOVATION

A dual-durometer design allows the tire to wear better with softer outer lugs and harder inner lugs.

TIRE: DUAL-THREAT

WHEEL: BUCKLE ACCENT

4,828+

Pile on the with Pro Armor® tires. Every tire is designed and constructed with longevity in mind, you are assured long life and performance

KNOW YOUR TIRES

DIMENSIONS 28" × 9" R14

TIRE TIRE WHEEL HEIGHT WIDTH DIAMETER

TREAD DEPTH

A lighter tire makes

Indicates the

SIDEWALL BELTS Increase your sidewall punctures

Tires with higher handle more weight

BACKCOUNTRY/TRAIL



PRO ARMOR® DUAL-THREAT

- · Dual-compound technology and radial construction offer performance in all terrains
- Softer durometer rubber on outer edge for overall superior grip and feel
- Harder durometer rubber in the middle for increased traction during acceleration

		TREAD DEPTH	TIRE WEIGHT	PLY RATING	SIDEWALL BELTS	LOAD RATING
26" × 9" R14 5416340	FRONT		12 kg			413 kg
26" × 11" R14 5416341	REAR	16mm	14 kg	10		503 kg
29" × 9" R14 5416342	FRONT	10111111	14 kg			503 kg
29" × 11" R14 5416343	REAR		16 kg			599 kg



DUAL-COMPOUND = MORE GRIP + LONGER LIFE

Firmer Durometer Rubber = Longer Life. Softer Durometer Rubber = More Grip.





PRO ARMOR® ATTACK 2.0

- · Engineered for excellent hard-pack performance
- · Dual-compound technology and radial construction offer
- · Tight tread pattern for quieter ride

		TREAD DEPTH	TIRE WEIGHT	PLY RATING	SIDEWALL BELTS	LOAD RATING
28" × 10" R15 5416344	FRONT/ REAR	25mm	15 kg	10	3	503 kg



PRO ARMOR® ATTACK

- · The best all-purpose tire for all-season traction in any terrain
- Unique, full-face tread design
- · Harder durometer lugs promote extended wear, increasing tire life
- · Wider spaced lugs provide more grip in softer terrain

			TREAD DEPTH	TIRE WEIGHT	PLY RATING	SIDEWALL BELTS	LOAD RATING
14"	26" × 9" R14 5415613	FRONT	23mm	13 kg		3	413 kg
14"	26" × 11" R14 5415614	REAR	esmm	15 kg	8	3	599 kg



UTTITY



PRO ARMOR HARVESTER®

- · All-around work horse with tread life of 8047 km
- \bullet Tread pattern designed to with stand anything from the farmyard to the pastures
- · With 10-ply, it can carry the load day in and day out

		TREAD DEPTH	TIRE WEIGHT	PLY RATING	SIDEWALL BELTS	LOAD RATING
28" × 10" R14 5416347	FRONT/ REAR		15 kg			599 kg
27" × 10" R14 5415965	FRONT/ REAR	16mm	15 kg	10	3	599 kg
26" × 8" R12 5416396	FRONT	10111111	11 kg	10	•	388 kg
26" × 10" R12 5415966	REAR		15 kg			615 kg





PRO ARMOR® PRESERVE™

- Turf-friendly for areas where low-impact from tire tread is needed
- · Rounded profile and special tread pattern to limit footprint

			TREAD DEPTH	TIRE WEIGHT	PLY RATING	SIDEWALL BELTS	LOAD RATING
14"	27" × 10" R14 5416348	FRONT/ REAR		13 kg			630 kg
12"	26" × 8" R12 5416403	FRONT	16mm	11 kg	10	3	388 kg
12"	26" × 10" R12 5416402	REAR		13 kg			599 kg






PRO ARMOR® XD-K

- 26" Aramid fiber-belted tire to tackle any terrain
- Unique full-face tread design
- · Harder durometer lugs promotes extended wear, increasing tire life

		TREAD DEPTH	TIRE WEIGHT	PLY RATING	SIDEWALL BELTS	LOAD RATING
26" × 9" R12 5415656	FRONT		13 kg		3/1 Aramid	388 kg
26" × 11" R12 5415757	REAR	31.7mm	15 kg	10	Fiber Belt	499 kg



THE RIGHT

FOR WORK. Pro Armor® Utility Tires are build to provide exactly what you need for your application. Need a high-kilometer work horse? We've got it. Need a turf-friendly tire with low-impact? We've got those too. Looking for the most extreme puncture resistance? Check.

"We use our RANGER" every day around the farm. We put the Pro Armor HARVESTER' Tires on last fall, We love them! We have received better traction as well as a gentler and quieter ride compared to the stock tires whether around the yard or out to the fields. They are so gentle on the lawn; we don't worry about driving the kids anywhere around the farm. We've had them on for a year and can't even see wear and tear, these are the best tires for my RANGER."

- BOB S., BARRON, WISCONSIN

PRO ARMOR **HARVESTER**® UTILITY TRAIL



PRO ARMOR® **PRESERVE**™ TRAIL



PRO ARMOR® XD-K UTILITY TRAIL SNOW



PICKING THE RIGHT UTILITY TIRE			
UTILITY FEATURE	HARVESTER	PRESERVE™	XD-K
8,047 Kilometer Rated Long life and performance	X	X	
10-Ply Rated Higher ply ratings means added protection	X	X	X
Low Impact Tread Easy on soil		X	
Heavy Duty Tread Aggressive tread pattern for all day work on farms or ranches	X		X
Turf-Friendly Easy on grass & farm yard	X	X	
Aramid Fiber Belt 5x times stronger than steel and lighter			X
Wide Range of Sizest For exactly how you want to use your machine	28", 27", 26"	27", 26"	26"

ROCK



PRO ARMOR® CRAWLER XR

- · Wanna race? This tire grips it all, from the trail to the rocks
- · Square block profile for even surface contact
- $\boldsymbol{\cdot}$ A tougher durometer than the XG to take on the toughest the trail has to offer

			TREAD DEPTH	TIRE WEIGHT	PLY RATING	SIDEWALL BELTS	
14"	" × 10" R14 5536	FRONT/ REAR	16mm	15 kg	8	3	






PRO ARMOR® CRAWLER XG

- · Big or small, these tires crawl them all
- · A soft, sticky compound makes this tire ideal for both rock crawling and desert running
- · 8-ply, triple-belted ballistic sidewalls resist punctures

			TREAD DEPTH	TIRE WEIGHT	PLY RATING	SIDEWALL BELTS	LOA RATI
15"	28" × 10" R15 5416346	FRONT/ REAR	20mm	15 kg	8	3	499



MUD

PRO ARMOR® DAGGER

- $\boldsymbol{\cdot}$ From the trails to the pits, this tire gets you through it all
- Deep, self-cleaning lugs and wide tire design for exceptional mud pit performance
- · Rounded profile and full lug pattern for on-trail comfort

		TREAD DEPTH	TIRE WEIGHT	PLY RATING	SIDEWALL BELTS	LOAD RATING
27" × 9" R14 5415617	FRONT	210	15 kg			499 kg
27" × 11" R14 5415618	REAR	318mm	18 kg	8	3	531 kg



WHEELS





14"×8" 1522957-458











AMPLIFY O

FRONT:	Weight: 5.9 P Load Rating:	Offset: -9	
REAR:	Weight: 6.4 k Load Rating:	Offset: +4	
ACCENT:	FRONT REAR		1522956-266 1522957-266
MATTE BLACK:	FRONT	14"×7"	1522956-458

BUCKLE O

Weight: 5.8 kg Load Rating: 40	18 kg	Offset: +4
Weight: 6.1 kg Load Rating: 59	10 kg	Offset: -9
FRONT Rear		1522544-266 1522545-266
FRONT Rear	14"×7" 14"×8"	1522544-458 1522545-458
	Load Rating: 40 Weight: 6.1 kg Load Rating: 55 FRONT REAR FRONT	Load Rating: 408 kg Weight: 6.1 kg Load Rating: 590 kg FRONT 14" × 7" REAR 14" × 8" FRONT 14" × 7"

COMBAT (BEADLOCK RINGS INCLUDED)

FRONT/REAR:	Weight: 7.3 kg Load Rating: 726 kg		Offset: +38		
ACCENT: MATTE BLACK:	FRONT/REAR FRONT/REAR				

■ REBLR (BEADLOCK RINGS SOLD SEPARATELY) •

REAR: ACCENT:	Weight: 6.6 kg Load Rating: 590 kg FRONT 14" × 7"		
ACCENT:	 14"×7"	1522238-458 1522239-458	

SHACKLE O

FRONT:	Weight: 5.9 kg Load Rating: 408 kg		Offset: +4
REAR:	Weight: 6.4 kg Load Rating: 59	10 kg	Offset: -9
ACCENT:	FRONT REAR		1522546-266 1522547-266
MATTE BLACK:	FRONT	14"×7"	1522546-458

☐ SIX'R O

FRONT:	Weight: 4.8 kg Load Rating: 40	Offset: +4		
REAR:	Weight: 5.7 kg Load Rating: 59	90 kg	Offset: -9	
MATTE BLACK:	FRONT REAR		1521507-521 1521508-521	
LUSTER:	FRONT REAR		1521507-410 1521508-410	









14"×8" 1522547-458





© CYCLONE

FRONT/REAR:	Weight: 7.8 kg Load Rating: 590 kg		Offset: +4
ACCENT: MATTE BLACK:			1523184-266 1523184-458

HALO (BEADLOCK RINGS INCLUDED)

Load Rating: 726 kg					
ACCENT:	FRONT/REAR	14"×7"	1523282		
MATTE BLACK:	FRONT/REAR	14"×7"	1523266		

■ WYDE (BEADLOCK RINGS SOLD SEPARATELY)

FRONT/REAR:	Weight: 7.7 kg Load Rating: 726 kg	Offset: +38	FRONT/REAR:	Weight: 6.1 kg Load Rating: 59		Offset: +55
ACCENT:	FRONT/REAR 14"×	7" 1523282	ACCENT:	FRONT/REAR	15"×7"	1522550-266
MATTE BLACK:	FRONT/REAR 14"×	7" 1523266	MATTE BLACK:	FRONT/REAR	15"×7"	1522550-458

■ HEXLR (BEADLOCK RINGS SOLD SEPARATELY)

FRONT/REAR:	Weight: 7.3 kg Load Rating: 590 kg		Offset: +38	
ACCENT:	FRONT/REAR	15"×7"	1522435-458	

FLARE				
FRONT/REAR:	Weight: 8.1 kg Load Rating: 590 kg		Offset: +4	
ACCENT:	FRONT/REAR	15"×7"	1523102-266	
MATTE BLACK:	FRONT/REAR	15"×7"	1523102-458	

LUG NUTS O LUG NUTS REQUIRED

SEE PAGE 72













	Only used on REBLR	PART#	
)	Voodoo Blue	1522244-619	
9	Machined	1522244-266	
)	White	1522244-133	
9	Indy Red	1522244-293	
)	Orange Crush	1522244-589	
)	Matte Black - Replacement Only used on Combat	1523146-458	

	15" FORGED BEADLOCK Only used on HEXLR	(RINGS PART #	
9	Voodoo Blue	1522240-619	
•	Machined	1522240-266	
•	White	1522240-133	
9	Indy Red	1522240-293	
)	Orange Crush	1522240-589	
)	Matte Black - Replacement	1523147-458	

WHEEL & TIRE SETS

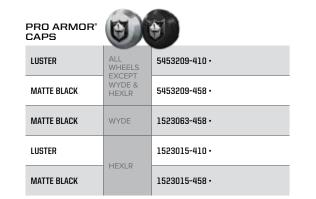
A		UTILITY			ROCK/RACE
14"		HARVESTER 28" 8,047 km	HARVESTER 27" 8,047 km	PRESERVE™ 27" 8,047 km	CRAWLER XR 28" 4,828 km
AMPLIFY Accent	0	2883225	2882388	2883208	2882394
AMPLIFY Matte Black	0	2883226	2882389	2883209	2882395
BUCKLE Accent	0	2883220	2882383	2883203	2881343
BUCKLE Matte Black	0	2883221	2882384	2883204	2881344
COMBAT Accent BEADLOCKS PRE-MOUNTED					2883213
COMBAT Matte Black BEADLOCKS PRE-MOUNTED					2883212
REBLR Matte Black BEADLOCKS SOLD SEPARATELY	O				2881386
SHACKLE Accent	0	2883222	2882385	2883205	2881355
SHACKLE Matte Black	0	2883223	2882386	2883206	2881356
SIXR Luster	0				2881371
SIXR Matte Black	0	2883224	2882387	2883207	2881372

BACKCOUNTRY/TRAIL

DUAL-THREAT 29" 4,828 km	DUAL-THREAT 26" 4,828 km	ATTACK 26" 4,828 km
2883146	2883138	2882390
2883147	2883139	2882391
2883148	2883140	2881335
2883149	2883141	2881336
2883219	2883217	
2883218	2883216	
		2881381
2883150	2883142	2881347
2883151	2883143	2881348
		2881359
2883152	2883144	2881360

REPLACEMENT CAPS





HEXLR Matte Black

TRAIL

ATTACK 2.0 28" 4,828 km CYCLONE Accent 2883160

CYCLONE Matte Black 2883159

FLARE Accent 2883158 FLARE Matte Black 2883157

2883162 BEADLOCKS PRE-MOUNTED HALO Matte Black 2883161

0

2883154

BEADLOCKS SOLD SEPARATELY WYDE Accent 2883156

WYDE Matte Black 2883155

ROCK/RACE

CRAWLER XG 4,828 km

2883188

2883187

2883186

2883185

2883190

2883189

2883182

2883183

2883184

INDIVIDUAL WHEELS & TIRES COMPLETE SETS AS LISTED

2879332 •

2204966 •

2877409 •

2876754 •

Exclusively at Polaris® Authorized Dealers

LUG NUTS

12MM X 1.5 SPLINED LUG NUTS

.95 CM - 24 HEX LUG NUTS

ALL POLARIS RANGER®
3-SEAT & CREW MODELS

570 FULL-SIZE '16-19, CREW 570 FULL-SIZE

EV LI-ION '16-18

16 LUG NUTS

4 LUG NUTS

LUG WRENCH

16 HEX

LUG NUTS

WITHOUT WRENCH



2 EASY STEPS **1)** CHOOSE YOUR MOUNT

PROSPECTOR PRO TRACK SYSTEM

- hub geometry that minimizes feedback and eases steering effort
- Flexible lug design for the
- Lightweight design with slight weight reduction ove

PROSPECTOR PRO TRACK MOUNTS

- mounting hardware in place
- XP 1000 '18-19, CREW XP 1000 '19
- XP 1000 '17. CREW XP 1000
- » 2880071

PROSPECTOR PRO® TRACK

» 2883313

XP 1000 '18-19, CREW XP 1000 '18-19, XP 900 '18-19, CREW XP 900 '18-19 DOES NOT FIT HIGHLIFTER MODELS

XP 900 / 900 (NON-EPS) '13-19, 570 (NON-EPS) '14-19, CREW 570-4 (NON-EPS) '14-19, 500 '17-19

» 2880758

XP 1000 '17, CREW XP 1000 '17, XP 900 EPS '16-17, CREW XP 900 EPS '16-17, DIESEL '14-18, CREW DIESEL '16-18, 570 (EPS) '14-19, CREW 570-4 (EPS) '14-19



COLBY VALVE SHORT ULTIMATE VALVE -2 PACK ///

» 2883292



COLBY VALVE EMERGENCY VALVE - 2 PACK // IV/



- Includes 8 Ultimate & 8 Emergency Valves
- » 2883294

For year-round use, Polaris recommends the use of Intake Update Kit (2880673) on any Ranger XP 900 '13-19, RANGER XP' 1000 '17, RANGER XP' 900/1000 CREW '14-18 with tracks installed. To keep intake system working optimally, this kit pre-filters out fine snow and dust.

» 28 LITER • 2882180 **BOTTLE OPENER**



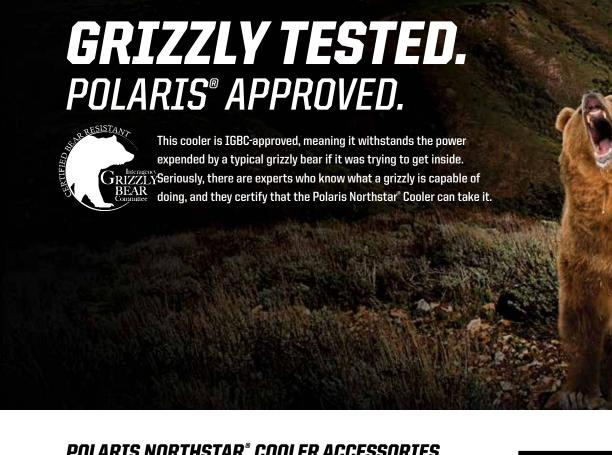
» 2882183

SEAT CUSHION

» 57 LITER • 2882179

» 28 LITER • 2882507

COOLER WHEELS



POLARIS NORTHSTAR® COOLER ACCESSORIES



WIRE BASKET

- » 99 LITER 2883648
- » 57 LITER 2882185
- » 28 LITER 2882438



DIVIDERS

- » 99 LITER 2883468 COMES WITH ONE DIVIDER
- » 57 LITER 2882184
- COMES WITH TWO DIVIDERS » 28 LITER • 2882186 COMES WITH ONE DIVIDER



NEW

» GRAPHITE • 2883426 » DESERT • 2883392

99 LITER

tight, we mean it.

POLARIS NORTHSTAR® COOLER

- **57 LITER** » GRAPHITE • 2883425
- » DESERT 2881259
- » GRAPHITE 2883424
- » DESERT 2881315

28 LITER

» GRAPHITE • 2883968

14 LITER ///

» GRAPHITE • 2883390

19 LITER SOFTSIDE

28, 57 & 99 LITER FEATURES













POLARIS NORTHSTAR® COOLERS can survive just about anything -

Never transport a loaded firearm. Verify firearm is unloaded prior to mounting. Please refer to local laws and regulations regarding the requirements for the legal transport of firearms.

from extreme heat to a nasty tumble off a vehicle. So when we say ice will stay cold for hours on end and anything inside will stay locked up

KEEP II
TCE COLO







TUMBLERS

- » 887 ML 2883394
- » 591 ML 2883393





» 2882187 ALL COOLERS, RANGER® AND POLARIS GENERAL CARGO BOXES



3.8 CM X 1.5 M 2,495 KG **RATCHET STRAP**

- Heavy duty webbing
- 2.495 kg Maximum Load / 831 kg Working Load
- » 2884031



5.1 CM X 6.1 M 4,536 KG RATCHET STRAP

Heavy duty webbing

NEW

- 4,536 kg Maximum Load / 1,497 kg Working Load
- Floating D-Rings
- » 2884032



KOLPIN STRONGHOLD® SYSTEM

Polaris" is proud to partner with Kolpin" Outdoors, an industry leader in off-road accessories and the premier name in gun boots and mounts. If you need to secure a firearm, ice fishing rods, an ice auger or a pop-up blind while riding, simply attach the auto-latch mount and choose your case.

IDEAL FOR SCOPED RIFLES, SHOTGUNS AND LONG-BARRELED PISTOLS

» SINGLE BOOT MOUNT •

2884106

XP 1000 '17-19, CREW XP 1000 '17-19, XP 900 '13-19, CREW XP 900 '14-19, DIESEL '15-18, CREW DIESEL '15-18, 570 FULL-SIZE '16-19, CREW 570 FULL-SIZE '16-19



LOCK & RIDE AUTO-LATCH MOUNT

· Precision angle adjustable for a custom fit

» DOUBLE BOOT MOUNT •

· Provides a quick and secure attachment point





GUN BOOT® XL - TRANSPORT GUN BOOT® L - IMPACT PISTOL BOOT

- 132.1 cm x 9.5 cm x 26.7 cm
- Requires Auto-Latch Mount (2883970 or 2884106)

- 132.1 cm x 12.1 cm x 23.5 cm
- (2883970 or 2884106)

- 39.4 cm x 6.4 cm x 21 cm
- (2883970 or 2884106)

ICE AUGER / POP-UP BLIND BOOT

- 116.8 cm L x 31.8 cm W

ICE ROD BOOT

- 99.1 cm L x 47 cm W x 15.2 cm H

(2883970 or 2884106)

KOLPIN RHINO GRIPS®

IDEAL FOR BOWS. CROSSBOWS AND UNCASED LONG GUNS



RHINO GRIP PRO BY KOLPIN

» 2884107

ALL RANGER® MODELS (EXCEPT 150)

RATCHETING RHINO GRIP® BY KOLPIN®

» 2881575

ALL RANGER® MODELS (EXCEPT 150)



LOCK & RIDE **RHINO GRIP** XL DOUBLE BY KOLPIN®

» 2884108 ALL RANGER® MODELS (EXCEPT 150)



» 2881574 ALL RANGER® MODELS (EXCEPT 150)



RHINO GRIP PRO **RUBBER STRAPS** BY KOLPIN

» 2884109 RHINO GRIP° PRO



RHINO GRIP XL RUBBER STRAPS BY KOLPIN[®]

» 2881621

THANKS TO OUR PARTNERS. We would like to thank our partners Browning® and Mathews® for helping to deliver a successful and safe off-road experience when out in the field.





Browning" is a registered trademark of Browning. Mathews" is a registered trademark of Mathews Archery Inc. Never transport a loaded firearm. Verify firearm is unloaded prior to mounting. Please refer to local laws and regulations regarding the requirements for the legal transport of firearms





IN-CAB GUN MOUNT

Ouick-release barrel

scope-equipped rifles

Easily removable

Accommodates

straps

- Gives you instant gun access in the field
- Mounts securely to the floor and adjusts up to 45° forward
- Robust, molded gun butt holder at base
- » 2883263

XP 1000 '18-19. CREW XP 1000 '19

» 2881537

CREW XP 1000 '17-18, XP 900 '13-19, CREW XP 900 '14-19, DIESEL '15-18, CREW DIESEL '15-18,



LOCK & RIDE GUN RACK 6

- Adjustable to store guns at an angle or vertical (shown at angle)
- Holds 6 rifles or shotguns securely with soft rubber v-grips
- Stock is secured in place with a soft molded rubber inlay along the bottom of the rack
- Rack can be adjusted into 3 positions based on firearm height

» 2882159

XP 1000 '17-19, CREW XP 1000 '17-19, XP 900 '13-19, CREW XP 900 '14-19, DIESEL '15-18, CREW DIESEL '15-18, 570 FULL-SIZE '16-19, CREW 570 FULL-SIZE '16-19



POLARIS[®] PURSUIT[®] CAMO SXS FIELD COVER

- Full-coverage camo print cover hides your side-byside while in the field
- Lightweight material protects your RANGER* from inclement weather
- » 2882160

ALL 3-SEAT & 2-SEAT RANGER® MODELS





LOCK & RIDE DOG KENNEL

- Drain holes in the bottom
- \bullet Rubber feet seamlessly fit in the indentations of the \textit{RANGER}^* Gear Vault for a secure fit
- Use the Lock & Ride" QuickStrap to secure to the cargo bed
- Lightweight with a molded handle in the top for easy carrying
- » 2882354

ALL RANGER® MODELS (EXCEPT 150)

RANGER® GEAR VAULT

- Designed for a perfect fit in the cargo bed for the Full-Size RANGER,
- Water-resistant design, with two easy-to-pull handles with locking middle handle and two adjustable dividers to meet your hauling needs
- Integrated top depressions allow for an exact fit for the Lock & Ride" Dog Kennel, Polaris Northstar' Coolers (28 & 57 L), 19-liter buckets and more
- » 2882353

XP 1000 '17-19, CREW XP 1000 '17-19, XP 900 '13-19, CREW XP 900 '14-19, DIESEL '15-18, CREW DIESEL '15-18, 570 FULL-SIZE '16-19, CREW 570 FULL-SIZE '16-19

78







OUTER SHELL Provides outstanding wind &

light blocking capabilities

INNER LINING

The full thermal quilted inner shell provides higher lofting while locking in heat & virtually eliminating condensation



LIGHTWEIGHT Oversized square tube aluminum frame with anodized receiver tubes and ultra-glide operation





"The full-thermal Otter" Ice House from Polaris" sets up in minutes, is spacious enough for two anglers to fish in comfort and stows quickly on the back of your Ranger. It is the premium shelter solution for ice anglers that rely on their Polaris RANGER® for mobility out on the ice."

- James Holst, InDepth Outdoors







XP 1000 '17-19, CREW XP 1000 '17-19,



** POLARIS

RANGER COMPATIBLE MODELS

XP 900 '13-19, CREW XP 900 '14-19, DIESEL '15-18, CREW DIESEL '15-18



570 FULL-SIZE '16-19, CREW 570 FULL-SIZE '16-19



LOCK & RIDE

Polaris® XT

Pro Lodge

by **Otter**

» 2882199



FEATURES

- · Fits 1-2 people
- 2.5 square meters
- · Set up dimensions: 170.2 cm L x 151.1 cm W x 199.4 cm
- · Cover included
- · 2 top sealable vents
- · Front entry door with dual coil zippers
- · 2 sewn-in TPU crack resistant windows
- · Insulated corners for complete coverage
- · Interior draft skirt w/ extra-long perimeter





Room for Ice Fishing Gear





Otter' is a registered trademark of Otter Outdoors, LLC



FULL-WINDSHIELD - POLY

- .32 cm clear poly carbonate
- · Mounts with 4 simple p-clamps
- » 2883288



HALF-WINDSHIELD - POLY

• 33 cm tall

HIT THE TRAILS

- · .32 cm clear poly carbonate
- · Mounts with 4 simple p-clamps
- » 2883298



SPORT ROOF - POLY

- Shields you from rain, snow, sun
- Easy install
- » BLACK 2883289





FRONT & REAR **BRUSHGUARD - SET**

- · Includes front & rear bumper
- · Durable, E-coated steel construction
- » BLACK 2883287

150 '19





RANGER 570/500/EV MAKE IT YOURS. POWER, COMFORT AND LEGENDARY RANGER® CAPABILITY combine to haul more. tow more and do more when you need it the most. Whether it's on your property, on the hunt, on the trail or at the work site, a mid-size RANGER® equipped with



Polaris Engineered Accessories™ takes on all tasks.



RANGER 570 / 500 / EV BUILD THE RIGHT TOOL FOR THE JOB.

CAB	COM	FORT	WITH	TH
RAN	IGER [®]	CAB	SYSTE	M

□ Koof	Pg 84
☐ Windshield	Pg 86
🗌 Rear Panel	Pg 87
□ Doors	Pg 85
☐ Cab Comfort	Pg 90

MAKE WORK EASIER WITH THE RIGHT TOOLS FOR THE JOB

□ Polaris [®] Winches	Рg	54
☐ Rigid® & Pro Armor® Lighting	Рg	64
☐ Kolpin® & Polaris® Hunting Acces.	Рg	76
☐ Cargo Bed Storage Options	Рg	48
☐ GLACIER® Plow Systems	Рg	58
Pro Armor® Wheels & Tires	Pπ	66

MAINTAIN YOUR RANGER®

Oil & Lubricants	Pg 94
Maintenance Parts	Pa 96

EVERYTHING YOU NEED TO GEAR UP FOR THE RIDE


☐ Helmets & Apparel Pg 106

RANGER 570 / 500 / EV POLARIS ENGINEERED™

ADVANTAGES

SEALED COVERAGE

Just as roof shingles overlap for seamless coverage, roofs extend over other cab components to add even more protection against the elements, delivering the best fit and seal.



KEEP MOISTURE MOVING

Keep precipitation moving with integrated roof water channels that direct water away from the cab, even when you're stationary.



REVOLUTIONARY INSTALLATION

Lock & Ride® roofs install directly into mounting points in the cab frame, and are easily installed or removed without tools.

OVERHEAD

PROTECTION

TO SHIELD AGAINST DRIVING RAIN OR THE BLISTERING SUN. a roof is the first must-have of the Polaris Engineered Accessories™ line-up. Choose from poly or steel and know that you are protected from the elements with a seamless integrated roof.



Lightweight, durable and impact-resistant. A poly roof can take the abuse of a tight trail and still protect.



SPORT ROOF - POLY TOPSELLER

- Provides shade, superior overhead protection
- · Tough injection-molded design resists distortion
- » 2-SEAT BLACK 2883236 •
- » 2-SEAT POLARIS® PURSUIT® CAMO 2883237 570 '15-19, 500 '17-19, EV '15-19, EV LI-ION '16-18
- » CREW BLACK 2883238 •

HINGED WINDOW

POLY DOORS

· A premium, door offering hinged window for customizable ventilation in the cab.

COMPLETE YOUR

ZIP WINDOW

· Lightweight, durable protection with adjustable zipper ventilation and see-through

CANVAS DOORS



Hinged Window -Poly Doors -Polaris" Pursuit" Camo Hinged Window -Poly Doors -Black 2882247



Zip Window Doors -Canvas - Black 2879963 |

For the ultimate in strength and protection.

HD ROOF - STEEL

- · Stout 12-gauge steel construction
- · Powdercoated finish for scratch and corrosion resistance
- · Interior fabric liner provides sound reduction
- » 2-SEAT · 2879954 ·

570 '15-19, 500 '17-19, EV '15-19, EV LI-ION '16-18





Zip Window Doors - Rear -Canvas - Black 2879964 |

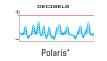
POLARIS ENGINEERED™ ADVANTAGES



PREMIUM FEATURES

Automotive-like finish, solid latches, storage and more.

QUIETER AT IDLE



SOUND DAMPENING **DOOR LINERS**

Select doors come standard with sound-absorbing liners to help reduce in-cab noise



UNPRECEDENTED **VENTILATION OPTIONS**

Choose from multiple window options -including hinged and zip-down windows. This allows you to find the perfect amount of ventilation and temperature



REVOLUTIONARY INSTALLATION

Adding or removing your doors is as simple as dropping them in and pulling them off. Easy, convenient, and takes only seconds to remove the restraint rubber strap.

RANGER 570 / 500 / EV

ULTIMATE CLARITY WITH GLASS

FOR THE ULTIMATE IN SCRATCH RESISTANCE AND CLARITY,

nothing beats glass. It has the most optical clarity of any windshield material, and cuts the wind and harsh elements. Couple a rear panel with your windshield to reduce the dust swirl for a clean ride.



REAR PANEL



REDUCE IN-CAB DUST SWIRL BY ADDING A REAR PANEL

With a windshield and roof installed, turbulent air develops behind the cab. Add a rear panel to reduce dust intrusion from this swirl.



LOCK & RIDE REAR PANEL - GLASS

- · Durable, tempered laminate glass provides a high

570 '15-19, CREW 570-4 '15-19, 500 '17-19, EV '15-19, EV LI-ION '16-18

GLASS WINDSHIELDS



TIP-OUT WINDSHIELD - GLASS

- Made of strong, optical-grade laminate safety glass
- · Provides optimal visibility and the best protection from wind, inclement weather and off-road hazards
- Minimal perimeter framework for a low profile and full visibility
- · Tip-out feature lets riders adjust the windshield to an open position that allows riders to enjoy airflow in the cab

570 '15-19, CREW 570-4 '15-19, 500 '17-19, EV '15-19, EV LI-ION '16-18



LOCK & RIDE FULL WINDSHIELD - GLASS

- Provides the highest level of scratch resistance
- » 2881783

570 '15-19, CREW 570-4 '15-19, 500 '17-19, EV '15-19, EV LI-ION '18

ADD ALL-WEATHER VISIBILITY WINDSHIELD WIPER & WASHER SYSTEM P. 90

POLARIS ENGINEERED™ ADVANTAGES



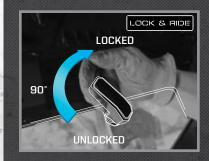
AIRTIGHT GASKET SEAL

RANGER® windshields feature a 360° gasket seal preventing moisture and dust from entering



MULTI-FUNCTION FEATURES

Venting options are useful for controlling airflow into the cab. This allows you to regulate the temperature inside. A low-profile exterior framework on the windshields gives an unobstructed field of vision.



REVOLUTIONARY INSTALLATION

Every Lock & Ride® windshield utilizes a unique clamp that secures your windshield with the perfect amount of hold for rough trail conditions, yet still allows for easy, tool-less removal.

POLARIS ENGINEERED™ ADVANTAGES

AIRTIGHT GASKET SEAL

RANGER® windshields feature

a 360° gasket seal, preventing

moisture and dust from entering

DURABLE

RANGER 570 / 500 / EV

POLY PROTECTION

LIGHT AND FLEXIBLE, poly is impact-resistant, providing long-term value and protection. Whether you choose hard coat or general poly, you can hit the trail or job site with confidence, protection, and durability



REAR PANELS

FLIP-DOWN WINDSHIELD - HARD COAT POLY

- · 2 venting options: fully sealed or flip-down/remove

570 '15-19, CREW 570-4 '15-19, 500 '17-19, EV '15-19, EV LI-ION '16-18



POLY WINDSHIELDS

LOCK & RIDE VENTED WINDSHIELD -HARD COAT POLY

- Frameless design for maximum visibility
- Added vents for airflow on a hot day or defrosting on a cold day

570 '15-19, CREW 570-4 '15-19, 500 '17-19, EV '15-19, EV LI-ION '16-18



LOCK & RIDE FULL WINDSHIELD -HARD COAT POLY

- Durable, optical-grade, 5.9 mm-thick polycarbonate offers outstanding rider protection 8 visibility
- Windshield has minimal perimeter framework for full visibility

570 '15-19, CREW 570-4 '15-19, 500 '17-19, EV '15-19, EV LI-ION '16-18



· Strong, .599 cm thick polycarbonate provides outstanding impact



LOCK & RIDE FULL WINDSHIELD -POLY

- Durable, optical-grade, 5.9mm thick polycarbonate offers outstanding rider protection & visibility
- · Windshield has minimal perimeter framework for full visibility

570 '15-19, CREW 570-4 '15-19, 500 '17-19, EV '15-19, EV LI-ION '16-18

LOCK & RIDE HALF WINDSHIELD -POLY

- · Strong, durable polycarbonate half windshield delivers a combination of protection & airflow into the cab
- Half windshield offers protection from rain, sleet, spray, & off-road hazards
- 570 '15-19, CREW 570-4 '15-19, 500 '17-19, EV '15-19, EV LI-ION '16-18



REDUCE IN-CAB DUST SWIRL BY ADDING A REAR PANEL

With a windshield & roof installed, turbulent air develops behind the cab. Add a rear panel to reduce dust intrusion from this swirl.



LOCK & RIDE REAR PANEL - POLY TOPSELLER

570 '15-19, CREW 570-4 '15-19, 500 '17-19, EV '15-19, EV LI-ION '16-18



REVOLUTIONARY INSTALLATION

VENTING OPTIONS Venting options are useful for controlling airflow into the cab. This allows you to regulate the

temperature inside.

Every Lock & Ride® windshield utilizes a unique clamp that secures your windshield with the perfect amount of hold for rough trail conditions, yet still allows for easy, tool-less removal.

CONVENIENCE

FEATURES

CAB SEAL SYSTEM

» 2 SEAT • 2880508

570 '15-19, 500 '17-19, EV '15-19, EV LI-ION '16-18 (INCLUDED WITH PREMIUM DOORS)

EPS SYSTEM (ELECTRIC POWER STEERING)

- Enjoy smooth, easy, precise, responsive automotive-quality power steering
- EPS provides a light steering feel in all situations, including low-speed maneuvering through challenging
- » 2879970

570 '15-19, CREW 570-4 '15-19

HORN

570 '15-19, CREW 570-4 '15-19, 500 '17-19, EV '15-19, EV LI-ION '16-18

AUXILIARY BATTERY KIT

- · Recommended to use up to two
- » 2880555

EV '15-19, EV LI-ION '16-18

REMOTE GARAGE DOOR OPENER BY HOMELINK®

» 2882082

570 '15-19, CREW 570-4 '15-19, 500 '17-19, EV '15-19, EV LI-ION '16-18

REVERSE WARNING ALERT

570 '15-19, CREW 570-4 '15-19, 500 '17-19, EV '15-19, EV LI-ION '16-18

SPEEDKEY®

570 '15-19, CREW 570-4 '15-19, 500 '17-19

EV QUICK CHARGING SYSTEM

» 2880556

EV '15-19, EV LI-ION '16-18



FIELD TESTED

INTERIOR

ADD SUPERIOR ALL-WEATHER FUNCTIONALITY and comfort to your RANGER' with premium Polaris Engineered Accessories[™]. Keep warm on the coldest of days with a heater kit and improve visibility with a Windshield Wiper and Washer System or Large Rear View Mirror.



8-VENT HEATER & **DEFROST SYSTEM**

570 '15-19. CREW 570-4 '15-19. 500 '17-19

⚠ Requires Battery Connection Cable

WINDSHIELD WIPER & **WASHER SYSTEM**

- Use with Full Glass Windshield 2881783 only

570 '15-19, CREW 570-4 '15-19, 500 '17-19, EV '15-19,



LARGE REAR VIEW MIRROR TOP SELLER

570 '15-19, CREW 570-4 '15-19, 500 '17-19, EV '15-19, EV LI-ION '16-18



STANDARD **BRUSHGUARDS**

PROTECT

INVESTMENT

THE BEST WAY TO PROTECT your RANGER® is

guards. Engineered for heavy-duty use, these

items are your best line of defense against

unexpected encounters, and will keep you

going strong even when on the toughest job.


with durable, rugged Polaris® bumpers and

PERFECT FOR: INCREASED PROTECTION AROUND LIGHTING AND FENDERS





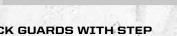
570 '15-19, CREW 570-4 '15-19, 500 '17-19, EV '15-19, EV LI-ION '16-18



ROCK GUARDS WITH STEP

- Durable, stamped plate steel construction
- · Provides additional protection for side of vehicle
- · Integrated boot scraper helps keep interior clean
- » 2 SEAT · 2879974

570 '15-19, 500 '17-19, EV '15-19, EV LI-ION '16-18



⚠ Requires Battery Connection Cable

THE RIGHT TOOLS

LOCK & RIDE

EXCLUSIVE AND AVAILABLE ON ALL POLARIS® VEHICLES. LOCK & RIDE® ACCESSORIES LET YOU OUICKLY CHANGE FROM ONE TASK TO ANOTHER WITH HUNDREDS OF OPTIONS.

WITH THE FLIP OF A LEVER, LOCK & RIDE" PLUNGERS USE OUTWARD PRESSURE TO EXPAND FOR A SECURE FIT.











TIP-DOWN HEADACHE RACK

- Tip-down feature converts from rear cab protection to
- · Designed to accept multiple accessories, including coolers, storage boxes and more

570 '15-19, CREW 570-4 '15-19, 500 '17-19, EV '15-19,

CARGOMAX SYSTEM

- sides together for a sturdy cargo hold
- · Adjustable utility hooks provide more options for hanging tools, cords or gear
- · Two sides and a support bar included

570 '15-19, CREW 570-4 '15-19, 500 '17-19, EV '15-19, EV LI-ION '16-18



FIRE **EXTINGUISHER** HOLDER

- Quick-release strap allows for easy access
- » 2882158

570 '15-19, CREW 570-4 '15-19, 500 '17-19, EV '15-19, EV LI-ION '16-18

- · Comes standard with a support bar that ties the two

LOCK & RIDE QUICKSTRAP

• The Quickest and Most Secure Way to Mount Polaris® Accessories

LOCK & RIDE D-RINGS

ALL RANGER® CARGO BOXES

- · Sold as a pair

» 2881545

ALL COOLERS, RANGER® CARGO BOXES



NEW

de the device of the

LOCK & RIDE BED EXTENDER/DIVIDER

· Installs in any location in the box to secure any cargo

· Use it to extend or divide the cargo box

570 '15-19, CREW 570-4 '15-19, 500 '17-19, EV '15-19, EV LI-ION '16-18

LOCK & RIDE CHAINSAW MOUNT

570 '15-19, CREW 570-4 '15-19, 500 '17-19, EV '11-19, EV LI-ION '16-18

3.8 CM X 1.5 M 2.495 KG RATCHET STRAP

RIDE & REPAIR **ESSENTIALS KIT**

ALL RANGER® MODELS

» 2881207

• The most versatile Lock & Ride" accessory - add as many as you need to secure your cargo with bungee cords or straps

- Heavy duty webbing
- · 2 Pack
- » 2884031



LOCK & RIDE STORAGE BOX

- Rugged roto-molded construction locks for security and is water-resistant
- · Low-profile design retains additional hauling capacity on top of vault
- Sliding drawer features foam padding and adjustable dividers
- Fits perfectly in the bed of your RANGER*, pickup box or full-size SUV

570 '15-19, CREW 570-4 '15-19, 500 '17-19, EV '15-19, EV LI-ION '16-18



LOCK & RIDE TOOL RACK

- \bullet Attach on the inside or outside of the cargo bed

570 '15-19, CREW 570-4 '15-19, 500 '17-19, EV '11-19, EV LI-ION '16-18

CARGO BED MAT

- · Non-slip surface to better secure loads
- · Protect the cargo bed from scratches and scuffs
- · Lifts out & is easy to clean
- \bullet Can be cut to access factory tie-down cleats
- » 2881485

570 '15-19, CREW 570-4 '15-19, 500 '17-19, EV '15-19, EV LI-ION '16-18





NEW 5.1 CM X 6.1 M 4.536 KG RATCHET STRAP

- · Heavy duty webbing
- » 2884032



SPECIFIC NEEDS, SPECIFIC OILS

Polaris invests millions in engine development, and part of that investment is making sure its lubricants-critical to engine performance-are the right formula for your specific engine. The amount of testing data and engineering resources used in developing Polaris lubricants would overwhelm an aftermarket company. Therefore, the aftermarket must spec an oil to an industry-wide standard that must account for a variety of operating parameters.

PS-4 is designed specifically for Polaris 4-cycle engines and has high film strength and wear protection under extreme loads and temperatures. Exclusive anti-wear additives protect engine parts with extra rust and corrosion protection.

PS-4 EXTREME-DUTY

FULL-SYNTHETIC OIL

» • 2879037

» • 2879251

» • 2879252

» · 2879003

» • 2879038

• PS-4 Extreme Duty is optimal for ambient

PS-4 FULL-SYNTHETIC OIL


- PS-4 is optimal for ambient operating
- » 2877263
- » 2877264
- » 2877868 » • 502338
- » 2878003

PS-4 OIL CHANGE KIT

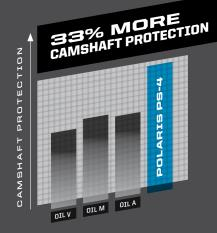
- \bullet Contains the correct amount of oil for your vehicle and correct oil filter
- » 2202166
- SINGLE 570, TWIN 600, TWIN 700, TWIN 800
- » 2879323
- RANGER/RZR 900/1000 » 2880913
- POLARIS ACE/ETX 325
- » 2877473
- 330500, SPORTSMAN 550/850/1000

THE COMPETITION

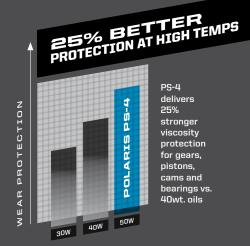
POLARIS® PS-4



Polaris PS-4 oils exceed the latest industry protection standard as set by the API, while the petition uses standards from years ago. Our rietary additives clean and protect critical engine parts under high operating temperatures.



When tested against competitive oils, camshaft bearing races and lobes exhibit less wear when protected by Polaris PS-4 oil.



WHY VISCOSITY MATTERS: Polaris engines are designed to operate using oils rated at a specific viscosity. Viscosity is the measure of an oil's resistance to flow and shear and a way to gauge an oil's "film strength", which is a critical component in preserving engine life when an oil is subject to high heat or heavy loads.



PS-4 RACE PROVEN **PERFORMANCE**


"The Baja 1000 is probably the toughest race in the world! In the brutal Baja desert there are so many things that can ruin your race it is great to know that Polaris Engineered™ Lubricants will never let us down.

We trust in the Polaris® products like the PS-4 motor oil to protect our machines vitals, they are a critical part of a winning formula."

BILL SCHUELER CREW CHIEF JAGGED X

ENGINEERED TO MAXIMIZE THE LIFE OF YOUR RIDE

All Polaris fluids-from anti-freeze to brake fluid-are developed for your vehicle. Trust the only fluids perfectly engineered for your needs.



DOT 4 BRAKE FLUID

Polaris DOT 4 Brake Fluid is a high-quality brake fluid designed for use in Polaris hydraulic brakes. Superior high-temp characteristics plus anti-corrosive additives extend the life of brake system components and provide consistent, positive braking,

» • 502081

ANTI-FREEZE

Polaris Extended Life Coolant contains organic acid technologies to prevent corrosion on metal components eliminate scaling, and maximize cooling system performance.

- » · 502103
- 502271
- •502091

AGL

A proprietary blend of additives designed to optimize Polaris* ORV transmission life. Extreme pressure additives protect gears, drive chain, and bearings from scoring and wear. Unlike typical gear case oils, AGL's unique viscosity range allows instant flow and film protection in extreme cold or

- » 502080
- » 502151
- » 502152

DEMAND DRIVE FLUID

Engineered specifically for Polaris ORV front drive systems. Provides positive 4WD engagement in extreme cold or high heat conditions. Unique friction additives protect internal components under heavy loads and promote positive engagement.

- » 502094
- 502264

ANGLE DRIVE

» • 502268

• 502267

Proper lubricant application and timing will ensure optimal vehicle performance. Please refer to your owner's manual for lubricant change interval schedules.

CARBON CLEAN

PREMIUM GAS SHOCK OIL





stabilizes fuel for up to intioxidant formula protects against gum and varnish for easy



» • 502266 SPORTSMAN, RANGER, RZR CASE SYSTEM



ALL-SEASON GREASE TUBE

» • 502068



NOTHING CAN STOP YOU. COVERAGE WHEN YOU NEED IT.

FIX ON THE GO I TEMPORARY COVERAGE

UTV CV BOOT REPAIR KIT

CV BOOT REPAIR KIT

- · A quick trail side fix to increase trail time.
- The flexible and durable boot material expands over a cone tool for CV boot repairs, without disassembling CV axles.
- Universal fit works as a temporary fix for most powersports axles.
- · All components fit inside the cone, and a cover is provided for compact durable storage.
- Easily fits in a cargo box, attached to the roll cage, in the glovebox, or many other storage locations.



• (1) Expandable XL CV Boot • (1) Reusable Cone Tool

· Kit includes the following items:

- (2) CV Boot Clamps • (1) Tube of Silicone Lube
- (1) Grease Packet
- (1) Cone Cover » 2830526

ATV

» 2830527

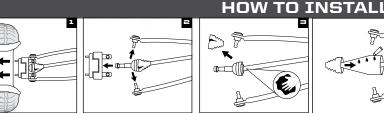
» CV REPAIR KIT 2830528

UTV TRAIL

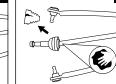
BOOT ONLY

» TRAIL BOOT ONLY

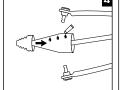




Remove wheel and axle nut Remove brake caliper, hub, tie rod, & upper & lower ball joints



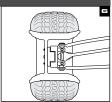
Remove old boot & clean joint



Spread silicone lube on entire cone tool. Slide boot over cone tool, large end first. See package



points & install clamps



Empty the bag of grease into Reassemble tie rod, ball joints, the CV joint/boot, clean sealing brake caliper, axle nut, tire & wheel

Refer to your owner's manual for further instructions and torque specifications. *Designed for temporary CV boot repair. Purchase the OEM CV Boot for a permanent repair.

as well as the day you brought it home is proper maintenance. Items like belts, filters, and batteries represent only a few of these critical items engineered specifically by Polaris.

AIR FILTERS

Critical to engine performance and reliability. A clogged air filter can restrict air flow to the engine leading to reduced engine performance. Dirt and debris ingestion can damage the engine leading to reduced engine life or catastrophic failure. Polaris" recommends changing the vehicle's air filter at the specified intervals outlined in the owner's manual, which may be shorter if your vehicle is subject to severe conditions.

BRAKE PADS

Check your brakes if you are close to the recommended service interval, hear grinding when applying the brakes, your vehicle is taking longer to stop or if you have to apply more pressure to your pedal to engage the brakes. Check the brake discs for signs of cracks, excessive corrosion

If the brake pads are contaminated with oils or grease (petroleum products), brake pads have to be

Discs need to be cleaned with brake cleaner or alcohol based cleaner only

DRIVE BELTS

Polaris Engineered® belts deliver unmatched performance for your off-road vehicle. Developed and tested on all our engines for all environments and conditions. Check your belt for delamination, hour glassing and glazing.

OIL FILTERS

Change oil filters with every oil change to provide the best protection for your engine. Superior engine protection keeps your engine operating at peak performance. Be sure to follow the suggested service intervals for oil/oil filter changes.

BATTERIES

Never leave a battery unattended during the storage season. To ensure your battery maintains its level of charge when unused for extended periods of time or during freezing weather, the battery should be connected to a BatteryMINDer*. Be sure to check for corrosion from the terminals to the ends of the cables.

MAINTENANCE

BREAK-IN PERIOD

The break-in period for your new RANGER® is the first 25 hours of operation, or the time it takes to use the first two tanks of fuel. No single action on your part is as important as a proper break-in period. Careful treatment of a new engine will result in more efficient performance and longer life for the engine. Perform the listed procedures carefully.

NOTICE: Excessive heat build-up during the first three hours of operation will damage close-fitted engine parts. Do not operate at full throttle or high speeds for extended periods during the first three hours of use.

MAINTENANCE SCHEDULE

25 HRS/400 km

BREAK-IN MAINTENANCE

ENGINE OIL: CHANGE

GENERAL LUBRICATION: ALL FITTINGS, PIVOTS, CABLES, ETC.

> **AIR FILTER:** INSPECT & CLEAN

REPLACE AS NEEDED EXHAUST SYSTEM:

INSPECT & CLEAN INSPECT FOR LEAKAGE OR CARBON BUILD UP AT JOINTS

INSPECT & CLEAN SCREEN TYPE SPARK ARRESTOR

50 HRS/800 km

MONTHS

EXHAUST SYSTEM: INSPECT & CLEAN INSPECT FOR LEAKAGE OR CARBON BUILD UP AT JOINTS

FOR THE LIFE OF YOUR RIDE

INSPECT & CLEAN SCREEN TYPE SPARK ARRESTOR

GENERAL LUBRICATION: ALL FITTINGS, PIVOTS, CABLES, ETC.

> DRIVE BELT: **INSPECT & ADJUST** REPLACE AS NEEDED

MONTHS

ENGINE OIL:

DRIVE BELT: INSPECT & ADJUST REPLACE AS NEEDED

> **TRANSMISSION** FLUID: CHANGE

100 HRS/1600 km

CHANGE

EXHAUST SYSTEM: INSPECT & CLEAN INSPECT FOR LEAKAGE OR CARBON BUILD UP AT JOINTS INSPECT & CLEAN SCREEN TYPE SPARK ARRESTOR

MONTHS

150 HRS/2400 km

ENGINE OIL: CHANGE

REPLACE AS NEEDED

BATTERY: TEST, CLEAN, & CHECK FLUID LEVEL

DRIVE BELT: INSPECT & ADJUST REPLACE AS NEEDED

TIRES:
INSPECT CONDITION & PRESSURE

EXHAUST SYSTEM: INSPECT & CLEAN INSPECT FOR LEAKAGE OR CARBON BUILD UP AT JOINTS

200 HRS/3200 km MONTHS

ENGINE OIL: CHANGE

BRAKE PADS & FLUID: INSPECT & CLEAN REPLACE AS NEEDED

> SPARK PLUGS: INSPECT REPLACE AS NEEDED

EXHAUST SYSTEM: INSPECT & CLEAN INSPECT FOR LEAKAGE OR CARBON BUILD UP AT JOINTS

INSPECT & CLEAN SCREEN TYPE SPARK ARRESTOR

MONTHS

350 HRS/4020 km

ENGINE OIL: CHANGE

BATTERY: TEST, CLEAN, & CHECK FLUID LEVEL REPLACE AS NEEDED

DRIVE BELT: INSPECT & ADJUST REPLACE AS NEEDED

GENERAL LUBRICATION: ALL FITTINGS, PIVOTS. CABLES, ETC.

EXHAUST SYSTEM: INSPECT & CLEAN INSPECT FOR LEAKAGE OR CARBON BUILD UP AT JOINTS

500 HRS/8045 km **MONTHS**

> **ENGINE OIL:** CHANGE

AIR FILTER: INSPECT, CLEAN REPLACE AS NEEDED

COOLANT: CHECK LEVEL **REPLACE EVERY 2 YEARS**

GEARCASES: CHECK OIL LEVEL

EXHAUST SYSTEM: INSPECT & CLEAN INSPECT FOR LEAKAGE OR CARBON BUILD UP AT JOINTS INSPECT & CLEAN SCREEN TYPE SPARK ARRESTOR **CHECK YOUR** OWNER'S MANUAL FOR ADDITIONAL RECOMMENDED SERVICE ITEMS AND VEHICLE-**SPECIFIC TIMING**

INSPECT & CLEAN SCREEN TYPE SPARK ARRESTOR INSPECT & CLEAN SCREEN
TYPE SPARK ARRESTOR

SHOCK STRAPS

5.1 CM X 6.1 M 4,536 KG

- 3.8 cm 1,361 kg breaking strength
- · 4,536 kg Maximum Load / 1,497 kg Working Load
 - · Keeps tension on tie-down straps to secure load

 - » 2883296

RAMP PRO BY CALIBER®


TRAILERING

- Designed for ATVs and UTVs up to 127 cm
- Integrated grip glides for ultimate traction
- Folding sides for easy transportation 8 storina
- » 132.1 CM × 228.6 CM 2883005



ALUMINUM ARCHED LOADING RAMPS

- » 193.1 CM × 30.4 CM 907 KG •
- » 223.5 CM × 30.4 CM 1,361 KG



BRING IT EVERYWHERE

LIGHTWEIGHT TRI-FOLD RAMPS

- · Ramp folds up for transport
- · Capacity for up to 680.7 kg
- · Safety straps included
- » 183 CM × 129.5 CM 2875385 » 208.3 CM × 129.5 CM • 2875860

PIN

· Capacity up to 1360.8 kg Safety straps included

· Ramp folds up for transport

ARCHED RAMPS

» 223.5 CM × 30.5 CM • 2875387

· Ball, pin and hook design · Durable steel construction · Rust resistant, black

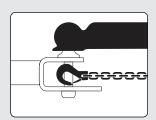
powder coated finish · Removable ball HD ⁵/₈" pin and clip

FOLDING ALUMINUM

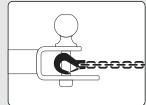
HITCHES.

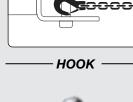
3:1 HITCHES

VERSATILE 3 IN 1 FUNCTIONALITY



BALL







- HITCH WITH 2" BALL
- » 2" x 2" RECEIVER 2830522

NEW

» 1 1/4" x 1 1/4" RECEIVER 2830523



- Designed to work with 3:1 Hitch
- » 2830524



- 1 %" replacement ball for hitch



- » 2" RECEIVER TONGUE 2875320
- » FRONT HITCH RECEIVER 2878846

NEW

RATCHET STRAP



STRAPS

NEW

5.1 CM X 9.1 M **RECOVERY STRAP**

- · Heavy duty webbing · 8,165 kg Breaking Strength /4,082 kg Max. Vehicle Weight
- · Built in strap wrap easy storage
- · Loops sewn in to webbing
- 1 Strapbag
- » 2884033



- 2,495 kg Maximum Load / 831 kg Working Load
- 2 Pack

NEW

» 2884031





 Floating D-Rings Double J-Hooks

» 2884032



- » 2883295

COVERS

2-SEAT & CREW TRAILERING COVERS

- » 2880632 · 570/500/EV 570 '15-19, 500 '17-19, EV '15-19, EV LI-ION
- » 2880633 570 CREW CREW 570-4 '15-19





- » 2883419 XP 1000
- XP 1000 '18-19
- » 2879407-067 XP 900/DIESEL XP 900 '13-19, DIESEL '15-18
- » 2883840 CREW XP 1000/900/DIESEL
- CREW XP 1000 '17-19, CREW XP 900 '14-19, CREW DIESEL '15-18

100

CLEAN I

SHINE I

» • 502309

» • 502303

ALL-PURPOSE CLEANER

Professional cleaner, which is formulated with a low pH-value. The product spreads well on surfaces and adheres on them for

POLARIS

ALL PURPOSE

CLEANER

POLARIS

INSTANT SHINE

AND DETAILER

effective cleaning action. Perfectly compatible with rubber, plastic and painted surfaces. The formulation is biodegrada

INSTANT SHINE & DETAILER

The INSTANT SHINE AND DETAILER is developed for cleaning action without water. Removes insects, dust and dirt with almost no effort. Applicable for plastics, visors, windscreens, paint and metal. The wipe and shine formulation makes surfaces shine, works water repellant and also has an antistatic effect. Perfect for customers living in urban areas with no access to water, for bile thine as a hours on hillon.



BE PREPARED FOR ANYTHING NATURE

THROWS AT YOU







FIND YOUR PERFECT HELMET!

RIDE SAFE - OUR HELMETS ARE DOT/ECE CERTIFIED



509° ALTITUDE CARBON HELMET

- Durable, ultra lightweight, Carbon Fiber
- Full carbon fiber shell
- 1100 grams
- » S-4XL
- 2867814 MATTE BLACK 2867815 • GLOSS BLACK



509° ALTITUDE HELMET

- Stylish, Lightweight with 509 Fit
 and Finish
- Thermoplastic poly alloy out shell
- 1260 grams
- » S-4XL
- 2868539 · LIME 2867820 · BLUE 2867818 · ORANGE

2867819 • RED 2867817 • GRAY



TENACITY HELMET

- All the style and protection in our most affordable helmet
- Injection molded plastic
- 1450 grams
- » XS-3XL

2868624 • PINK GLOSS 2868620 • BLACK/GRAY 2868622 • BLUE GLOSS

2868619 • BLACK MATTE 2868623 • RED GLOSS 2868621 • LIME GLOSS

PROTECT YOUR HANDS

OFF-ROAD RIDING GLOVES

· As seen in images at left

» S-3XL

2867937 • PINK 2867933 • GRAY 2868712 • BLUE/LIME 2867936 • RED 2867935 • ORANGE 2867934 • BLUE

102

KINGPIN DIRT 509° GOGGLE

 Quick change lens & triple layer foam

· Anti-fog & anti scratch

• ECE Certified & DOT

» ONE SIZE

ORV RIDING JERSEY

2868711 • LIME 2867941 • PINK 2867942 • RED

*COOL











» S-3XL GRAY • 2868571

MEN'S RETRO TRUCKER CAP

» ONE SIZE

WOMEN'S BASEBALL 3/4 SLEEVE TEE

MEN'S LONG SLEEVE TECH 1/4 ZIP

» S-3XL WHITE/GRAY • 2869563



Polar RETRO CLOCK



CAMO COFFEE

TRAVEL MUG

STEERING

WHEEL COVER

» 2867961

CAMO

CAMO BOTTLE

CAMO BOTTLE

OPENER NOT SHOWN

KOOZIE

» 2867964

MEN'S POLARIS® RANGER CAP

» • GRAY S/M • 2869604 L/XL • 2869605

WOMEN'S ROSEAU TEE

CAMO WATER

BOTTLE

» 2867962

KOOZIE

CAMO CAN

MEN'S POLARIS® RANGER TEE

HEATHER ASH GRAY • 2869580 HEATHER OLIVE • 2869581











UNLESSNOTED.TRADEMARKSARETHE PROPERTY OF POLARIS' INDUSTRIESING. 509' is a registered trademark of Teton Outfitters, LLC. Apple* is a registered trademark of Apple Inc., Batteryminder* is a registered trademark of Function (and trademark of Function of Section Outfitters). The Caliber* is a trademark of Caliber. Inc., Camoplast* is a registered trademark of Camoplast* is a registered trademark of Caliber. Inc., Camoplast* is a registered trademark of Camoplast* is a registered trademark of Camoplast* is a registered trademark of Caliber. Inc., Camoplast* is a registered trademark of Section of Tempology LLC., TOX* is a registered trademark of Function of Tempology LLC., TOX* is a registered trademark of Section of Tempology LLC., TOX* is a registered trademark of Section of Tempology LLC., TOX* is a registered trademark of Section of Tempology LLC., TOX* is a registered trademark of Tempology LLC., ToX* is a regi